### Maintenance and Operations Engineering Technician – Electrical pathway

### Practice Knowledge Assessment – paper A

Forename (s)	
Surname (s)	
Date	

### Duration: 45 m

### 45 minutes

### Instructions

- Use black or blue ink or black ball-point pen
- Fill in the boxes at the top of this page
- There are 30 questions, you should attempt all of them
- Mark your answer with an 🗵 if you wi<mark>sh to ch</mark>ange your answer please put a line

through and re-select with another  $\Huge{}$ 

Only one answer per question allowed

### Sample:

London is the capital of....

Exa	Example Question		
Lond	London is the capital of		
Poss	sible answers	Answer	
a)	Wales	×	
b)	Scotland		
c)	Northern Ireland		
d)	England	X	

### Advice

- Do not spend too long on one question
- Read all questions thoroughly before starting your examination
- Mobile phones and watches must not be taken into the examination room.
- The examination must be conducted under examination conditions
- Cheating: you will be asked to leave the examination room and will be classified an automatic fail and referred to your employer

Do not turn over the page until the invigilator instructs you to.

# (A) First principles relating to the operation and maintenance of appropriate plant and equipment (7 Questions)

Question 01		
On w	hat type of installation would	l you fit this des
Possi	ible answers	Answer
a)	High corrosion	
b)	High temperature	
c)	High vibration	
d)	High pressure	

### **Question 02**

Maximum and/or minimum values that are permitted for specific maintenance operations are commonly described as:

Poss	ible answers	Answer
a)	Factors of safety	
b)	Rules of thumb	
C)	Margins	
d)	Tolerances	

Question 03			
Whick	Which statement is correct? Safety critical equipment should be maintained		
Poss	ible answers	Answer	
a)	every twelve months		
b)	more frequently than non safety critical equipment		
c)	less frequently than non safety critical equipment		
d)	at the same period as safety non-critical equipment		

Ques	Question 04		
Whic	Which statement best describes what is meant by the terminology "specification"?		
Poss	Possible answers Answer		
a)	The capacity to endure continuous force		
b)	The standard when measured against another object of similar design		
c)	Detailed description of the design and materials of an object		
d)	The specified point beyond which certification is invalid		

Ques	Question 05		
What	What type of maintenance is applied when something stops working?		
Poss	ible answers	Answer	
a)	Planned		
b)	Preventative		
c)	Corrective		
d)	Shutdown		

<b>Question</b>	06
-----------------	----

What do the initials IP followed by 2 numbers refer to when seen on a piece of equipment?

Poss	ible answers	Answer
a)	Internal pressure	
b)	Integrity protection	
C)	Ingress protection	
d)	Increased pressure	

Question 07		
Which of the following is commonly classed as safety critical?		
Poss	ible answers	Answer
a)	Control valve	
b)	Fuse	
c)	Steam trap	
d)	Drain valve	

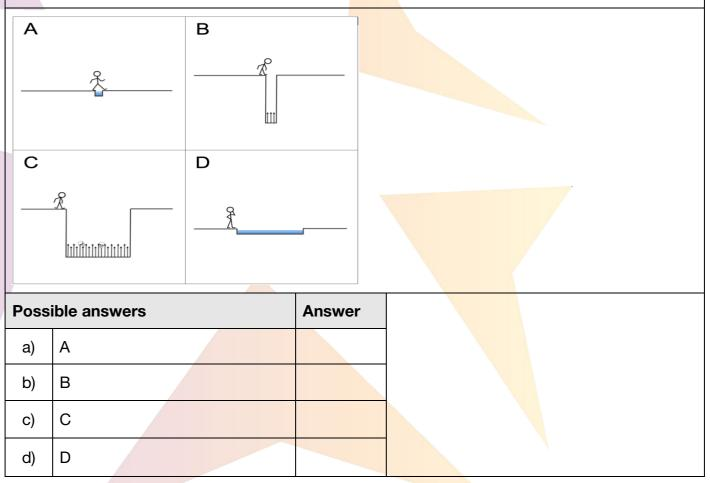
# (B) Relevant industry health and safety standards, regulations, and environmental and regulatory requirements (9 Questions)

Question 08			
What does the coloured tag on a piece of rigging equipment mean?			
Poss	ible answers		Answer
a)	Certification period		
b)	Safe working load		
c)	Maximum working load		
d)	Safe to use		

Ques	Question 09		
Wher	When seen on site, what does a green safety sign signify?		
Poss	ible answers	Answer	
a)	Mandatory		
b)	Prohibited		
c)	Information		
d)	Warning		

Question 10		
What document should be fixed to a scaffold before you use it?		
Possible answers Answer		
a)	Risk assessment	
b)	Safety certificate	
c)	Approved Scafftag	
d)	Permit to work	

Looking at the image provided and taking into consideration risk, which task would you say is low probability and low in impact?



Question 12		
When personal protection equipment is identified on the work control document, which of the following statements is correct?		
Possible answers Answer		
a)	PPE is recommended	
b)	PPE is available	
c)	PPE is good practice	
d)	PPE is mandatory	

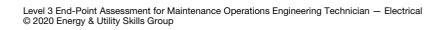
Question 13		
In accordance with HSE regulations, how would you know if a substance was regarded as hazardous?		
Possible answers Answer		
a)	The container will be coloured red	
b)	It will be contained in a glass receptacle	
c)	It will have a label identifying the hazard	
d)	It will give off a strong odour	

According to the Confined Space Regulations 1997, which of the following locations is not regarded as a confined space?

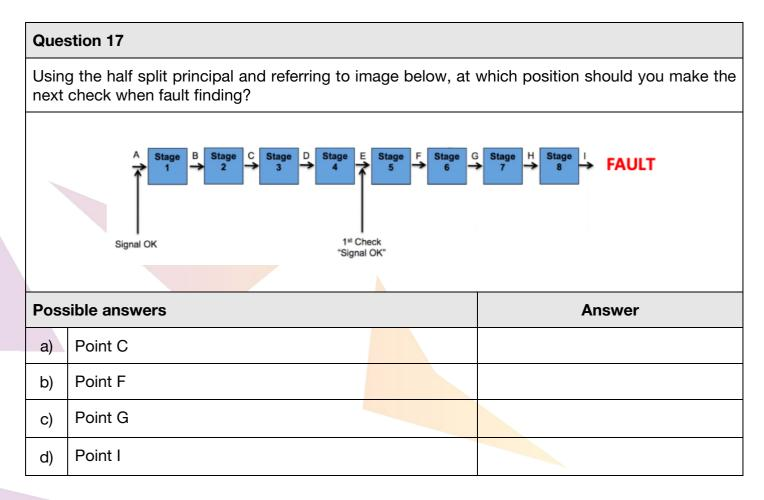
Poss	ible answers	Answer
a)	Storage tank	
b)	Termination cabinet	
C)	Floor void	
d)	Pipe trench	

Ques	Question 15		
In accordance with HSE guidelines, isolations can only be applied by			
Poss	ible answers	Answer	
a)	Lead technicians		
b)	Training and authorised people		
c)	skilled people		
d)	experienced people		

Ques	Question 16		
Which of the following manual handling statements is true?			
Possible answers		Answer	
a)	Correct manual handling prevents all accidents		
b)	Correct manual handling prevents damage to equipment		
C)	Correct manual handling reduces the risk of human injury		
d)	Correct manual handling should only be applied in the workplace	IE	



# (C) Maintenance and operational practices, processes and procedures covering a range of plant and equipment (5 Questions)



Ques	Question 18		
What regulation provides guidance on the use of handheld tools?			
Poss	ible answers	Answer	
a)	PUWER		
b)	СОМАН		
C)	LOLER		
d)	СОЅНН		

### What is being measured in this image?



Possible answers		Answer
a)	Temperature	
b)	Vibration	
c)	Pressure	
d)	Speed	

### **Question 20**

When seen on a British Standard convention drawing, what does this symbol represent?

	<del></del>	
Poss	ible answers	Answer
a)	Electrical signal	
b)	Pneumatic line	
c)	Hydraulic line	
d)	Instrument signal	

# Question 21 What type of maintenance can be applied to check the long-term performance of equipment to identify problems before they occur? Possible answers Answer a) Preventative Image: Colspan="2">Image: Colspan="2" Tell Image: Colspan="2" Tell <t

# (D) The relevant engineering theories and principles relative to their occupation (9 Questions)

Question 22			
Ohmn's law can be expressed as			
Poss	ible answers		Answer
a)	V = I + R		
b)	V = I ÷ R		
c)	V = I x R		
d)	V = I - R		

### **Question 23**

Which of the following hazardous conditions would arise if a loose electrical connection existed on the terminal?

Poss	ible answers	Answer
a)	Decrease in temperature	
b)	Increase in corrosion	
C)	Increase in temperature	
d)	Increase in noise	

Question 24		
What is the name given to the process of routinely inspecting electrical appliances?		
Possible answers Answer		
a)	PAT testing	
b)	Resistance testing	
c)	Planned maintenance	
d)	Breakdown maintenance	

What device is created when an insulated wire in an electrical circuit is wrapped around an iron core?

Possible answers		Answer	
a)	Electromagnet		
b)	Magnet		
c)	Generator		
d)	Motor		

### **Question 26**

When seen on the label of a piece of electrical equipment what does the term "d" refer to?

# CE 0477 (Ex) II 2 G Ex d IC T4 Gb

Possible answers		Answer	
a)	Temperature group		
b)	Type of protection		
c)	Gas group		
d)	Explosion protection		

Following maintenance on a distribution board, how should you re-instate the circuit?

Possible answers		Answer
a)	By leaving all outgoing circuits on	
b)	Leave all outgoing circuits off until asked to re-instate them	
C)	By switching all outgoing circuits back on at the same time	
d)	By switching all outgoing circuits back on one at a time	

### Question 28

Two waves of the same frequency have opposite phase when the phase angle between them is:

Possible answers		Answer	
a)	180°		
b)	360°		
C)	90°		
d)	0°		

Question 29			
What hidden hazard can a capacitor have?			
Possible answers Answer			
a)	Sharp edges		
b)	Stored energy		
c)	Spring under tension		
d)	Trapped pressure		

Question 30			
What colour is a 13 amp fuse in accordance with British Standards?			
Possible answers Answer			
a)	Green		
b)	Brown		
C)	Red		
d)	Yellow		

## End of Practice Knowledge Assessment Practice Knowledge Assessment

Question	Answer	Question	Answer
1	С	16	С
2	D	17	С
3	В	18	А
4	С	19	В
5	С	20	В
6	С	21	С
7	В	22	С
8	А	23	С
9	С	24	A
10	С	25	A
11	А	26	В
12	D	27	D
13	С	28	A
14	В	29	В
15	В	30	В