

## **Supporting Documents for**

EUIAS Level 3 End-point Assessment for Water Treatment Technician (Water Treatment Technician; Water Treatment Equipment Technician; Legionella Risk Assessor; Water Treatment Operations Supervisor)

QAN 610/3491/5













## Supporting Documents for

EUIAS Level 3 End-point Assessment for Water Treatment Technician

(Water Treatment Technician; Water Treatment Equipment Technician; Legionella Risk Assessor; Water Treatment Operations Supervisor)

#### QAN 610/3491/5

Appendix A: Glossary	4
Appendix B: Gateway Eligibility Form	5
Appendix C: Practice Multiple-choice Test	8
Appendix D: Portfolio Mapping Document	26
Appendix E: Observation Planning Forms	47
Appendix F - Observation Framework Briefs	70
Appendix G: Practice Observation Templates	99
Appendix H: Practice Professional Discussion Templates	124



### Updates to the supporting documents

Since the first publication of the EUIAS Water Treatment Technician (WTT) Supporting Documents – Water Treatment Technician; Water Treatment Equipment Technician; Legionella Risk Assessor; Water Treatment Operations Supervisor, the following updates have been made.

Version	Date first published	Section updated	Page(s)
V1.0	March 2024	First published	All



### Appendix A: Glossary

**Amplification** – provides more detail on how individual knowledge, skills or behaviours statements should be interpreted. Where the KSB statements, themselves are deemed self-explanatory, no amplification is provided. Assessment may include questions on anything identified in the amplification

**Behaviours (as part of KSBs)** – specific mindsets, attitudes or approaches identified as part of the apprenticeship standard that must be evidenced during endpoint assessment

**Elements** – are the knowledge, skills and behaviours and what is needed to competently undertake the duties required for an occupational standard

**Gateway** - the stage of the apprenticeship where the apprentice, employer and training provider determine whether the apprentice is ready to undertake end-point assessment

**Guidance** – is only provided where it is required to support interpretation of the KSB statements

**Knowledge (as part of KSBs)** – specific information, technical detail, and 'knowhow' identified as part of the apprenticeship standard that must be evidenced during end-point assessment

**Pathways** – a specialist route within an apprenticeship standard that builds on the occupational competence for a new entrant to the occupation

**Skills (as part of KSBs)** – the practical application of knowledge identified as part of the apprenticeship standard that must be evidenced during end-point assessment

**Standard** – An occupational standard is a description of an occupation. It contains occupational profile, and describes KSBs needed for someone to be competent in the occupation's duties. Occupational standards are developed by employers for occupations that meet the Institute for Apprenticeships and Technical Education current occupation criteria

**Topic** - is a collection of elements grouped into a theme e.g. Health and Safety



## Appendix B: Gateway Eligibility Form

(Standard Version: ST0453 version 1.0; Assessment Plan Version: ST0453/AP01)

Apprentice's name:	Apprentice's job title:
Name of Employer:	Name of Training provider:
Employer representatives present:	Training provider representatives present:
Apprenticeship start date:	Apprenticeship on-programme end date:
Gateway meeting date:	
Has the apprentice taken any part of the end-point assessment for this apprenticeship standard with any other End Point Assessment Organisation?	Y/N
If "Yes" please give details:	

Apprentice's details

Eligibility requirements:

The apprentice must confirm their achievement of the following:

Eligibility requirement	Achieved by the apprentice? Y/N	Evidence (Scans of certificates MUST be included)
Achieved Level 2 English or higher		
Achieved Level 2 Maths or higher		
Compiled and submitted a portfolio of evidence that meets the specification requirements, on which the professional discussion will be based		



#### Gateway Eligibility Declaration

- 1. The apprentice, the employer and the training provider must sign this form to confirm that they understand and agree to the following:
- 2. The apprentice has completed the required on-programme elements of the apprenticeship and is ready for end-point assessment with EUIAS.
- 3. EUIAS has been informed about any reasonable adjustment and/or special considerations requests.
- 4. The apprentice will only submit their own work as part of end-point assessment.
- 5. All parties agree that end-point assessment evidence may be recorded and stored by EUIAS for quality assurance purposes.
- 6. The apprentice has been on-programme for a minimum duration of 365 days.
- 7. The apprentice has achieved English and maths Level 2 or higher as detailed in this document.
- 8. The apprentice has compiled and submitted a competent portfolio of evidence, on which the professional discussion will be based.
- The apprentice, if successful, gives permission for EUIAS to request the apprenticeship. certificate from the ESFA who issue the certificate on behalf of the Secretary of State.
- 10. The apprentice has been directed to the EUIAS Appeals Policy and Complaints Policy.
- 11. The employer/training provider has given the EUIAS at least three months' notice of requesting this EPA for this apprentice.
- 12. If the Gateway Eligibility Report is not completed in full, meeting all requirements, and submitted to EUIAS, the end-point assessment cannot take place.



Signed on behalf of the employer (print name):		Signature:	Date:
Signed on behalf of t training provider (prir name):		Signature:	Date:
Apprentice's name (p	orint):	Signature:	Date:
EUIAS use only:			
EUIAS Sign off:			
Comments/actions:			



## Appendix C: Practice Multiple-choice Test



Level: 3

Water Treatment Technician

Supporting Document: Practice Paper

This practice paper reflects the type of questions in the live multiple-choice test, which can be taken as an online test or paper-based test.

This examination consists of 30 multiple-choice questions.

A Fail is awarded if the apprentice has not achieved at least one mark in each section and/or has achieved 17 or less correct answers.

The Pass mark is 18 correct answers.

The Distinction mark is 25 correct answers. .

The duration of this examination is 60 minutes.

You must use a **pencil** to complete the answer sheet - pens must NOT be used. When completed, please leave the examination answer sheet and question paper on the desk.

#### For this paper:

- access to reference books or materials is NOT allowed
- access to the internet or intranet is NOT allowed

For each question, fill in ONE answer ONLY.

If you make a mistake, ensure you erase it thoroughly.

You must mark your choice of answer by shading in ONE answer circle only. Please mark each choice like this:

MARKING INSTRUCTIONS	
ⓐ ⑤ ● ANSWER COMPLETED CORRECTLY	
Examples of how NOT to mark your examination sheet.  These will not be recorded	
⑤ ⑤ O NOT partially shade the answer circle.	
⑤	



You may use this page for rough work. This page must not be removed.



# Section 1: Chemical reactions involved in the corrosion and scaling processes in water systems

Question 1		
What ch	What chemical reaction occurs at the anode of a galvanic cell where two different	
metals a	re in contact with an electrolyte?	
Possible answers		
a)	Reduction	
b)	Oxidation	
c)	Hydrolysis	
d)	Neutralisation	

#### Question 2

Galvanic corrosion cells can be caused by two different metals in contact with an electrolyte.

Which ONE of the following metals would corrode the quickest in contact with stainless steel?

Possibl	Possible answers		
a)	Copper		
b)	Cast iron		
(c)	Steel		
d)	Aluminium		



Questio	Question 3		
Identify	Identify the cause of physical damage to pump impellers.		
Possible answers			
a)	Differential aeration		
b)	Microbiologically influenced corrosion		
c)	Cavitation		
d)	Differential metals		

Questio	Question 4		
Which C scale?	Which ONE of the following reactions represents the formation of an aragonite scale?		
Possibl	e answers		
a)	$Ca(HCO_3)_2 > CaCO_3 + CO_2 + H_2O$		
b)	2NaHCO <sub>3</sub> > Na <sub>2</sub> CO <sub>3</sub> + CO <sub>2</sub> + H <sub>2</sub> O		
c)	$2OH^{-} + 10Ca^{2+} + 6PO4^{3-} > Ca_{10}(PO4)_{6}(OH)_{2}$		
d)	$Na_2CO_3 + H_2O > NaOH + CO_2$		

Questio	Question 5		
	Which ONE of the following conditions causes carbon dioxide solubility to decrease?		
Possibl	e answers		
a)	Increasing temperature		
b)	Decreasing temperature		
c)	Increasing pressure		
d)	Decreasing flow		



## Section 2: Inhibition methods for the reduction of corrosion of different metals

Question 6			
What is >60°C?	What is the effect on dissolved oxygen levels in a vented calorifier storing water at >60°C?		
Possible answers			
a)	Levels of dissolved oxygen are not affected		
b)	Levels of dissolved oxygen are reduced to 0ppm		
c)	Levels of dissolved oxygen increase		
d)	Levels of dissolved oxygen decrease		

Questio	Question 7	
Which ONE of the following is an anodic corrosion inhibitor in steel closed cooling systems?		
Possible answers		
a)	Calcium carbonate	
b)	Zinc	
c)	Tolytriazole	
d)	Sodium nitrite	



_	4.	_
( )	uestion	×
~	uesuon	-

Corrosion can be caused by two different metals in contact.

Which ONE of the following metals would cause corrosion of copper when connected to it?

Possible answers	
a)	Steel
b)	Brass
c)	Stainless steel
d)	Aluminium

#### **Question 9**

What is the minimum pH of water in closed systems containing aluminium or

aluminium alloy components to avoid corrosion?		
Possible answers		
a)	4.5	
b)	7	
c)	8.5	
d)	10	



# Section 3: Inhibition methods for the reduction of different scale types in specific water systems

Question 10		
Thresho	Threshold scale inhibitors can be described as agents that:	
Possible answers		
a)	affect the process of crystal growth at very low concentrations without	
a)	being consumed in the reaction	
b)	absorb onto the surface of particles using charges to repel interaction and	
b)	prevent scale	
c)	prevent the formation of scale deposits by reacting with Calcium	
	Carbonate at a ratio around 1:5	
d)	decrease the surface tension or interfacial tension between a liquid and a	
	solid preventing scale	

Question 11	
In large,	hard water-fed, cooling systems why might strong acids be dosed
continuously?	
Possible answers	
a)	The continuous addition of acid reacts with calcium and magnesium to
(a)	form a compound that prevents scale formation
b)	The continuous addition of acid descales the cooling system while it is
b)	online
c)	The continuous addition of acid prevents the growth of bacteria like
	Legionella
d)	The continuous addition of acid acts as a threshold scale inhibitor
	minimising scale deposition
L	



Question 12	
Which ONE of the following situations would facilitate the use of chelating agents in	
high pressure boilers?	
Possible answers	
a)	Very low hardness and a lack of oxygen allows careful and controlled stoichiometric dosing
b)	Poor oxygen scavenging will not affect chelant requirements
c)	The presence of chlorides will improve the performance of chelants
d)	The presence of high dissolved iron will reduce the amount of chelant required

Question 13	
Describe the action of sodium hexa-metaphosphate in the wholesome water scale control process.	
Possible answers	
a)	It increases dissolved carbon dioxide levels to reduce the LSI (Langellier Saturation Index)
b)	It is a pH modifying agent for control of calcium carbonate precipitation
c)	It is a threshold scale inhibitor for control of calcium carbonate precipitation
d)	It is a dispersant to mobilise calcium carbonate particles



# Section 4: Cell structure of waterborne microbes and the interactions with biocidal products used to control them

Question 14	
What is the term used to describe a free-floating microorganism in suspension in water systems?	
Possible answers	
a)	Planktonic
b)	Sessile
c)	Eukaryote
d)	Prokaryote

Questio	Question 15	
Prokaryotic bacteria:		
Possibl	Possible answers	
a)	contain DNA in a nucleus	
b)	contain mitochondria and chloroplasts	
c)	are larger than eukaryotic cells	
d)	are unicellular	



Question 16	
What system pH is ideal for the rapid growth of most bacteria found within water systems?	
Possible answers	
a)	<4
b)	4 - 6
c)	6.5 - 7.5
d)	>9

Question 17	
Which ONE of the following is an oxidising biocide?	
Possible answers	
a)	Glutaraldehyde
b)	Bronopol
c)	Chlorine dioxide
d)	Isothiazolinones

Question 18	
Identify ONE system problem that can occur due to the presence of a biofilm.	
Possible answers	
a)	Increase in corrosion inhibitor levels
b)	Under-deposit corrosion
c)	Increase in flow through system pipework
d)	Increase in efficiency at heat exchange surfaces



# Section 5: The concepts of flow and heat transfer in water systems and how they affect water treatment processes

Question 19	
Which ONE of the following Reynolds numbers would indicate fully turbulent flow?	
Possible answers	
a)	0 Re
b)	0 Re to 2,000 Re
c)	2,000 Re to 4,000 Re
d)	>4000 Re

Question 20		
Which ONE of the following conditions would predominantly encourage the formation of biofilms in pipework?		
Possible answers		
a)	Varying flow	
b)	Turbulent flow	
c)	No flow	
d)	Transitional flow	



Question 21	
How is heat energy predominantly removed from an evaporative cooling system?	
Possible answers	
a)	Convection
b)	Latent heat loss
c)	Radiation
d)	Conduction

Question 22	
Increasing temperature in a vented calorifier will result in which of the following?	
Possible answers	
a)	Reduced levels of dissolved carbon dioxide
b)	Increased levels of dissolved carbon dioxide
c)	Reduced levels of dissolved sodium
d)	Reduced levels of dissolved chloride



Section 6: Ion transfer technologies, including resin and membranebased systems, used to change water quality

Question 23	
What type of ion exchange resin is contained in a conventional water softener?	
Possible answers	
a)	Anion resin
b)	Cation resin
c)	Mixed bed resin
d)	Epoxy resin

Question 24		
In a twin bed demineralisation process a strong cation exchange resin is normally regenerated using which ONE of the following?		
Possible answers		
a)	Citric acid	
b)	Oxalic acid	
c)	Sulphuric acid	
d)	Phosphoric acid	



Question 25	
Which ONE of the following dissolved molecules will <b>NOT</b> be removed by reverse osmosis?	
Possible answers	
a)	Sodium chloride
b)	Carbon dioxide
c)	Calcium bicarbonate
d)	Magnesium chloride

Question 26		
Which ONE of the following processes would be used to remove remaining total dissolved solids following reverse osmosis?		
Possible answers		
a)	Base exchange softening	
b)	Activated carbon filtration	
c)	Electrodeionisation (EDI)	
d)	Anion exchange resin	



# Section 7: The use of specialised analytical equipment for the testing in field of water samples

Question 27		
Which ONE of the following standards provides the minimum performance		
requiren	nents for onsite analysis of water in closed heating and cooling systems?	
Possible answers		
a)	HSG274	
b)	BS 7592	
c)	BS 8552	
d)	BS ISO 5667-5	

Question 28	
How often would a technician expect to calibrate pH meters that are used intermittently?	
Possible answers	
a)	Calibrate before each use
b)	Calibrate annually
c)	Calibrate weekly
d)	Calibrate monthly



Question 29	
Which ONE of the following test methodologies can be used to measure total alkalinity?	
Possible answers	
a)	Drop test kit
b)	pH meter
c)	Thermometer
d)	Refractometer

Question 30					
Why is it important that dipslides are not shaken after immersion in the sample?					
Possibl	Possible answers				
a)	To avoid contamination of media by air				
b)	To ensure the correct amount of fluid is retained on the media				
c)	To avoid media drying out in the incubator				
d)	To enable incubator temperature to be maintained				

### **End of Questions**



## Practice Multiple-choice Test

#### Answer scheme

Question	Answer	Question	Answer	Question	Answer
1	В	11	С	21	В
2	D	12	А	22	А
3	С	13	С	23	В
4	Α	14	А	24	С
5	Α	15	D	25	В
6	D	16	С	26	С
7	D	17	С	27	С
8	С	18	В	28	А
9	Α	19	D	29	А
10	А	20	С	30	В



### Appendix D: Portfolio Mapping Document

This document must be placed at the front of the portfolio and submitted to EUIAS with the portfolio of evidence.

#### Introduction

Throughout the on-programme part of the apprenticeship, the apprentice will need to keep compile a portfolio of evidence to support the requirements of the professional discussion.

Use this document to map the portfolio of evidence to the KSBs assessed during the professional discussion.

The portfolio mapping document below consists of

- pages 29-32 covering mapping for core requirements
- pages 33-36 covering mapping for the Water Treatment Technician option
- pages 37-40 covering mapping for the Water Treatment Equipment Technician option
- pages 41-44 covering mapping for the Legionella Risk Assessor option
- pages 45-48 covering mapping for the Water Treatment Operations Supervisor option

Apprentices should use the mapping for the core and the option they are following.

### Apprentice's next steps

- 1. Complete all the details on the first page and include employer details of where relevant competencies from their experience at work was gained
- 2. Ensure each piece of evidence signed off by their tutor/supervisor/mentor and training provider. The apprentice can use a number of different types of evidence to demonstrate their competence as described in Section 6 of the Specification 'What to include in the portfolio'. For further guidance, the apprentice must seek advice from their tutor/supervisor/mentor and training provider
- 3. Map evidence to the criteria in the following pages using a referencing system indicating where the evidence for the criteria is located in the portfolio e.g., work based evidence Job 1 (J1) page 5 paragraph 2. This will allow the



- independent assessor to locate the section or specific piece of evidence being discussed and referred to during the professional discussion
- 4. Place the portfolio mapping document at the front of the portfolio of evidence.

The apprentice's training provider must make arrangements for EUIAS to have access to the apprentice's portfolio including the portfolio mapping document at Gateway. For those using e-portfolios such as ONEFILE or SMARTASSESSOR, the reference used must simply be the file or folder name you used when uploading the evidence to such systems.



### Professional Discussion Grading with Portfolio Mapping

#### **Mapping Sign off on Portfolio Completion:**

Apprentice Name (Print)	Apprentice Signature	Training Provider (Company)	Training Provider Signatory	Date of Sign Off

ıthway
--------

#### GROUP 1: (Core) Health, Safety and the Environment

#### **Pass Criteria**

Comply with company practices, processes and procedures associated with safety.

Demonstrate where they have contributed to the development of an operational solution to a health and safety issue.

Identify the main Health and Safety and compliance requirements of a Water Treatment Technician e.g. Health &Safety at Work Act, L8, BS 2486, BS 8552 etc

#### **Distinction Criteria**

Demonstrate an understanding of where to improve Health and Safety within their workplace, including actions taken e.g. where reduced hazards minimised the risk to health or improved the system integrity

Ref.	Apprenticeship Standard Criteria	E'	ORTFOL VIDENC FEREN rentice	E CE
		1	2	3
7	They should be able to contribute to the			
CS4	development of operational solutions and			
	improvements e.g. safer working practices			



#### GROUP 2: (Core) Workplace attitude

#### Pass Criteria

Describe when they have operated as an effective team member and taken responsibility, e.g. when they have made independent decisions and suggested workplace improvements.

Describe the company's policy on ethics, equality and diversity, explaining why this is important, and illustrate this with an example of how they have effectively maintained a good relationship with either a colleague, client, supplier or member of the public.

Demonstrate they have been receptive to feedback, willing to learn new skills and adapted to change.

Demonstrate how they have assessed personal training needs in order to maintain a satisfactory level of competence in their job role e.g. when they have requested external OEM training or specific H&S training e.g. confined spaces

#### **Distinction Criteria**

Demonstrate a clear development plan, outlining choices and opportunities available beyond the completion of the apprenticeship. e.g. personal review/assessment of their career progression potential with current employer and within the industry as a whole and what is required to achieve those goals

F	Ref.	Apprenticeship Standard Criteria	E' RE	PORTFOLIO EVIDENCE REFERENCE (Apprentice Input)	
C	S16	Maintain level of competence commensurate with job role. Identify and recognise personal training needs and undertake suitable training when required. Complete and record CPD necessary to maintain and enhance competence		7	
C	:В3	Display a self-disciplined, self-motivated, proactive approach to work, willing to make independent decisions and develop solutions and improvements to work practices			
C	B5	Be prepared to work effectively and efficiently maintaining good relationships with colleagues, clients, suppliers and the public			



Ref.	Apprenticeship Standard Criteria	E' RE	RTFOL VIDENC FEREN entice	E CE
		1	2	3
СВ6	Be receptive to feedback, willing to learn new skills			
СВО	and adjust to change			
CB7	Demonstrate adherence to corporate policies on			
CB/	ethics, equality and diversity			



#### GROUP 3: (Core) Resource Management

#### Pass Criteria

Explain how their work process, use of resources and management of time is effective. e.g. WTT explain their sample collection and drop off scheduling e.g. WTE describe their equipment parts procurement procedure and work planning e.g. LRA describes the necessary site communication channels for access arrangements e.g. WTS explains the team selection criteria used and the reasons for the organisation of labour on site for the operation

#### **Distinction Criteria**

Show an understanding of the importance of effective time and resource management and the implications to themselves and their employer. e.g. cost to the employer of aborted site visits, missing materials and call backs

	Ref.	Apprenticeship Standard Criteria	E' RE (Appr	PORTFOLIO EVIDENCE REFERENCE (Apprentice Input)	
			1	2	3
	CS5	Gather system data to enable the correct selection of operational resources that may be required e.g. access equipment (ladders, scaffold or cherry picker)			
i.	CS14	Use resources effectively including their own time management, the appropriate competence of staff chosen for the operation involved, the efficient use of staff resources and management of equipment required for specific work tasks			



## GROUP 4: (WTT) Water system surveys, water system requirements and treatment programme design

#### **Pass Criteria**

Describe the information to be obtained during a water system survey to enable a water treatment programme to be designed e.g. water make up type, water usage, system operation

Demonstrate how they have correctly applied an understanding of the water treatment requirements for a specific water system. e.g. by explaining programme design calculations and conclusions

Demonstrate how they use the information gathered to design a water treatment programme to meet the requirements, specification or guidance provided, e.g. by explaining the programme design calculations and conclusions

#### **Distinction Criteria**

Explain the risks and implications of failure to follow the correct design principles and the likely problems that will occur. e.g. corrosion/scale reducing plant efficiency and lifespan

Describe the maintenance and monitoring programme that can be employed to ensure the continued suitability of the treatment programme. e.g. corrosion monitoring of high risk metals within the system

Ref.	Apprenticeship Standard Criteria	E' RE	ORTFOL VIDENC FEREN entice I	E CE
WTT K1	Understand the water treatment requirements of specific water systems e.g. steam boilers, cooling towers etc			
WTT S1	Design, specify and recommend chemical water treatment programmes taking account of water supply quality and system operating conditions			



#### GROUP 5: (WTT) Evaluate the water treatment programme options for an application

#### Pass Criteria

Describe the chemical treatment options available for a specific water treatment application e.g. nitrite versus molybdate as a corrosion inhibitor

Describe the physical treatment options available for a specific water treatment application e.g. hard water versus softened water make up for a cooling system

Demonstrate how they have assessed the suitability of the chemical water treatment options in order to solve a technical problem they have encountered e.g. by explanation of the programme design calculations and conclusions

Demonstrate how they have assessed the suitability of the physical water treatment options in order to solve a technical problem they have encountered e.g. by explanation of the programme design calculations and conclusions

#### **Distinction Criteria**

Demonstrate how they have evaluated the benefits and drawbacks of different treatment programme options

and

Demonstrate an understanding of the commercial cost implications of treatment options. e.g. through explanation of the comparison of cost benefits of the options in a quotation

Explain the implications of selecting an unsuitable treatment option and how this could be rectified. e.g. incorrect biocide for a closed water system

Ref.	Apprenticeship Standard Criteria	E' RE	ORTFOL VIDENC FEREN rentice	E CE
		1	2	3
WTT K2	Understand the treatment options available for specific water systems e.g. pre-treatment plant, chemical treatment etc			
WTT S2a	Evaluate the suitability of alternative physical water treatment programmes for specific water systems and applications			
WTT S2b	Evaluate the suitability of alternative chemical water treatment programmes for specific water systems and applications			



#### GROUP 6: (WTT) Water treatment programme operational performance and assessment

#### **Pass Criteria**

Describe the correct performance criteria for the programme type, the tests to be completed and the correct equipment to be used when performing this task e.g. calcium balance to monitor scale inhibition

Demonstrate the evaluation and implementation process that has been completed and explain the conclusions/recommendations arrived at. e.g. by explanation of the customer service report

#### **Distinction Criteria**

Explain the risks and implications of poor treatment programme performance. e.g. corrosion/scale reducing plant efficiency and lifespan

Demonstrate an understanding of the potential improvements that could be made to the programme and evaluate the benefits of those improvements e.g. changing from non-oxidising biocide programme to oxidising biocide

Ref.	Apprenticeship Standard Criteria	PORTFOLIO EVIDENCE REFERENCE (Apprentice Inpu		E CE
		1	2	3
CS9	Assessment of relevant test parameters and sampling plan for specific water systems			
CS10	Performance assessment and evaluation of water system conditions and operations utilising specific monitoring equipment			
CS13	Identify, evaluate and resolve practical and technical problems encountered, assess suitability of the chemical and physical water treatment options employed and implement the required improvements to the treatment		,	
WTT K3a	programme or service delivery  Acquire the knowledge required to assess the performance of water treatment programmes			
WTT K3b	Acquire the knowledge required to recommend improvements to water treatment programmes			
WTT S4	Assess the performance of a water system treatment programmes and provide recommendations for improvement			



## GROUP 4: (WTE) Water system surveys, water system requirements and treatment programme design

#### **Pass Criteria**

Describe the information to be obtained during a water system survey to enable a water equipment installation to be designed e.g. water make up type, water usage, quality requirements

Demonstrate how they have correctly applied an understanding of the water treatment requirements for a specific water system e.g. by explaining programme design calculations and conclusions

Demonstrate how they use the information gathered to design a water treatment installation. e.g. by explaining programme design calculations and conclusions

Demonstrate the knowledge required to install specific water treatment equipment e.g. electrical requirements for a softener installation, or the service parts required

Describe how they have installed and commissioned items of equipment.

#### **Distinction Criteria**

Explain the risks and implications of failure to follow the correct design principles and the likely problems that will occur e.g. poor water quality causing deterioration of final product

Describe the maintenance and monitoring programme that can be employed to ensure the continued suitability of the treatment programme. e.g. regenerant usage profile and cost reduction

Ref.	Apprenticeship Standard Criteria	E' RE	PORTFOLIO EVIDENCE REFERENCE (Apprentice Input	
		1	2	3
WTE K1	Understand the water treatment requirements of specific water applications and processes e.g. water used for pharmaceutical manufacturing, chemical treatment dosing Acquire the knowledge required to install		7	
WTE K3a	specific items of equipment relevant to their job role			
WTE S1	Complete water system surveys and produce system diagrams appropriate to the presentation of system data e.g. layout of the treatment plant within the system location			



Ref.	Apprenticeship Standard Criteria	PORTFOLIO EVIDENCE REFERENCE (Apprentice Input)			
		1	2	3	
WTE S3a	Install and commission water treatment equipment				

## GROUP 5: (WTE) Evaluate the water treatment programme options for an application

#### **Pass Criteria**

Describe the treatment options available for a specific water treatment application and

Demonstrate how they have assessed the suitability of the treatment options e.g. by explanation of the programme design calculations and conclusions

#### **Distinction Criteria**

Demonstrate how they have evaluated the benefits and drawbacks of different equipment options

and

Demonstrate an understanding of the commercial cost implications of treatment options e.g. through explanation of the comparison of cost benefits of the options in a quotation

Explain the implications of selecting an unsuitable treatment option and how this could be rectified. e.g. softened water for a sodium sensitive chemical blending plant

Ref.	Ref. Apprenticeship Standard Criteria		PORTFOLIO EVIDENCE REFERENCE (Apprentice Input)		
		1	2	3	
WTE K2	Understand the equipment options available and their relevant benefits				
WTE S2	Evaluate and design appropriate water treatment equipment installations				



## GROUP 6: (WTE) Water treatment programme operational performance and assessment

#### **Pass Criteria**

Describe the correct performance criteria for the equipment type, the tests to be completed and the correct equipment to be used when performing this task e.g. recovery rate at specific conductivities for Reverse Osmosis plant

Demonstrate the evaluation and implementation process that has been completed and explain the conclusions/recommendations arrived at. e.g. by explanation of the equipment service report

Describe the servicing requirements for a specific item of water treatment equipment e.g. membrane cleaning of a Reverse Osmosis plant

Describe the maintenance requirements for a specific item of water treatment equipment e.g. routine calibration of a pH monitoring system

#### **Distinction Criteria**

Explain the risks and implications of poor treatment equipment performance. e.g. poor water quality causing deterioration of customer's final product

Demonstrate an understanding of the potential improvements that could be made to the programme and evaluate the benefits of those improvements e.g. mixed bed polishing unit after Reverse Osmosis for ultrapure water supply

Ref.	Apprenticeship Standard Criteria	E' RE	ORTFOL VIDENC FEREN rentice	E CE
CS9	Assessment of relevant test parameters and sampling plan for specific water systems			
CS10	Performance assessment and evaluation of water system conditions and operations utilising specific monitoring equipment			
CS13	Identify, evaluate and resolve practical and technical problems encountered, assess suitability of the chemical and physical water treatment options employed and implement the required improvements to the treatment programme or service delivery			
WTE K3b	Acquire the knowledge required to service			



Ref.	Apprenticeship Standard Criteria	E'	PORTFOLIO EVIDENCE REFERENCE (Apprentice Input	
		1	2	3
WTE K3c	Acquire the knowledge required to maintain specific items of equipment relevant to their job role			

#### GROUP 7: (WTE) Health, Safety and the Environment

#### **Pass Criteria**

Apply a safety first approach for themselves and colleagues keeping themselves and others safe

Undertake and document work place risk assessments and hazard reviews in accordance with company procedures

Describe how to supervise the health and safety of a team e.g. ensure all members of the team have the appropriate PPE for the task to be performed

#### **Distinction Criteria**

Challenge unsafe practice outside of their immediate control or responsibility and is proactive in resolving those practices e.g. transport of equipment from point of delivery to the site of installation

Ref.	Apprenticeship Standard Criteria	E' RE	ORTFOL VIDENC FEREN entice	E CE
		1	2	3
WTE S5				



# GROUP 4: (LRA) Water system surveys, water system requirements and treatment programme design

#### **Pass Criteria**

Describe the major elements of a water system and their design e.g. storage tanks, calorifiers, thermostatic mixer valves in a hot water system

Describe how they prepare water system diagrams. e.g. schematic drawings produced by computer aided design software

#### **Distinction Criteria**

Explain the risks and implications of failure to follow the correct design principles and the likely problems that will occur .e.g. implications of health scare to customers business

Describe the monitoring programme that can be employed to ensure the continued suitability of the risk assessment. e.g. the effectiveness of remedial engineering actions taken

Ref.	Apprenticeship Standard Criteria	PORTFOLIO EVIDENCE REFERENCE (Apprentice Inpu		CE
		1 2	3	
	Understand the principles of design for water			
LRA K4	systems and water treatment equipment e.g.			
	water tanks, calorifiers, softeners etc			
LRA S2	Prepare water system diagrams and drawings			



### GROUP 5: (LRA) Evaluate the water treatment programme options for an application

#### Pass Criteria

Demonstrate the understanding of the application of a water treatment programme e.g. chlorine dioxide dosing to a cold water supply system

Demonstrate the identification of remedial, improvement and management actions. e.g. by explanation of the recommendations given in a risk assessment

#### **Distinction Criteria**

Explain the implications of selecting an unsuitable treatment option and how this could be rectified .e.g. continuous dosing of a silver stabilised peroxide to a potable water system

Demonstrate an understanding of the cost implications of recommended remedial actions e.g. comparative cost of tank refurbishment versus replacement

Ref.	Apprenticeship Standard Criteria	E' RE	ORTFOL VIDENC FEREN entice	E CE
		1	2 3	3
LRA K3	Understand the application of water treatment programmes for specific water systems			
LRA K5	Acquire the knowledge required to recommend remedial actions, optional system improvements and management requirements			
LRA S4	Identify remedial, improvement and management actions required to minimise any risk presented			



## GROUP 6: (LRA) Water treatment programme operational performance and assessment

#### **Pass Criteria**

Describe the correct performance criteria for the system type, the tests that may be completed to assess this and the correct equipment to be used when performing this task e.g. legionella testing of a hot water system

Describe the risk assessment principles that they use e.g. risk values weighted by local population of site e.g. by explanation of the risk assessment report findings and recommendations

Demonstrate the evaluation and implementation process that has been completed and explain the conclusions/recommendations arrived at. e.g. by explanation of the risk assessment report

#### **Distinction Criteria**

Explain the risks and implications of poor treatment programme performance. e.g. the commercial implications of health scare to the customer's business

Demonstrate an understanding of the potential improvements that could be made to the programme and evaluate the benefits of those improvements e.g. continuous biocide dosing to hot and cold water systems where legionella are prevalent

Ref.	Apprenticeship Standard Criteria	PORTFOLIO EVIDENCE REFERENCE (Apprentice Inp		CE
		1	2	3
CS9	Assessment of relevant test parameters and			
C29	sampling plan for specific water systems			
	Performance assessment and evaluation of			
CS10	water system conditions and operations utilising			
	specific monitoring equipment			
	Identify, evaluate and resolve practical and			
	technical problems encountered, assess			
CS13	suitability of the chemical and physical water			
0313	treatment options employed and implement the			
	required improvements to the treatment			
	programme or service delivery			
	Understand the principles of risk assessment			
LRA K2	and the identification of hazards in water			
	systems			



Ref.	Apprenticeship Standard Criteria	E' RE	RTFOL VIDENC FEREN entice	E CE
		1	2	3
LRA S3	Assess the comparative risk of Legionellosis presented by specific water systems			

#### GROUP 7: (LRA) Health, Safety and the Environment

#### Pass Criteria

Identify the main Health and Safety and compliance requirements relevant to the production of a legionella risk assessment

#### **Distinction Criteria**

Challenge unsafe practice outside of their immediate control or responsibility and is proactive in resolving those practices e.g. identifies health risks associated with a water system not directly linked to the legionella risk assessment process and brings this to the attention of the client

Ref.	Apprenticeship Standard Criteria	E' RE	ORTFOL VIDENC FEREN rentice 2	CE
LRA K1	Know and understand any regulatory requirements and guidance appropriate to the water systems being assessed			



# GROUP 4: (WTS) Water system surveys, water system requirements and treatment programme design

#### **Pass Criteria**

Describe the information to be obtained during a water system survey to enable a water system cleaning programme to be planned e.g. system access points, drainage, power supply

Demonstrate how they have correctly applied an understanding of the water treatment requirements for a specific water system. e.g. from the system condition report, operative reports, analytical reports

#### **Distinction Criteria**

Explain the implications of selecting an unsuitable treatment option and how this could be rectified e.g. non-dynamic flushing of a multiple floor heating system

Explain the benefits for the customer of completing the cleaning procedure e.g. improvement in heat transfer processes derived from a cleaning procedure

Ref.	Apprenticeship Standard Criteria	PORTFOLIO EVIDENCE REFERENCE (Apprentice Input)		E CE
		1 2	3	
	Understand the water treatment requirements			
WTS K1	of specific water systems e.g. drinking water			
	systems, process water systems etc.			
	Understand and apply chemical cleaning and			
WTS S2	disinfection programmes for specific water			
	systems			



# GROUP 5: (WTS) Evaluate the water treatment programme options for an application

#### **Pass Criteria**

Describe the treatment options available for a specific water treatment cleaning application e.g. removal of suspended solids from a closed system

Describe the treatment options available for a specific water system disinfection application e.g. sodium hypochlorite versus hydrogen peroxide for mains disinfection

#### **Distinction Criteria**

Explain the risks and implications of failure to follow the correct cleaning programme and the likely problems that will occur. e.g. incorrect cleaning programme closing down production process and consequent losses to both the customer and the employer

Ref.	Apprenticeship Standard Criteria	PORTFOLIO EVIDENCE REFERENCE (Apprentice Inp		E CE
		1 2 3	3	
WTS K2a	Understand chemical cleaning programme options for specific water systems and processes			
WTS K2b	Understand disinfection programme options for specific water systems and processes			



## GROUP 6: (WTS) Water treatment programme operational performance and assessment

#### **Pass Criteria**

Describe the correct performance criteria for the operation type, the tests to be completed and the correct equipment to be used when performing this task e.g. iron levels during a dynamic flushing operation

Describe how they have installed and commissioned operational equipment

Demonstrate the evaluation and implementation process that has been completed and explain the conclusions arrived at e.g. by explanation of the job completion report

#### **Distinction Criteria**

Explain the risks and implications of poor cleaning operation performance. e.g. incorrect cleaning programme closing down production process and consequent losses

Demonstrate an understanding of the potential improvements that could be made to the water treatment programme on a cleaned system e.g. side stream filtration to remove suspended solids

Ref.	Apprenticeship Standard Criteria	PORTFOLIO EVIDENCE REFERENCE (Apprentice Inp		E CE
		1	2	3
CS9	Assessment of relevant test parameters and			
C29	sampling plan for specific water systems			
	Performance assessment and evaluation of			
CS10	water system conditions and operations utilising			
	specific monitoring equipment			
	Identify, evaluate and resolve practical and			
	technical problems encountered, assess			
CS13	suitability of the chemical and physical water			
0313	treatment options employed and implement the			
	required improvements to the treatment			
	programme or service delivery			
	Acquire the knowledge required to assess the			
WTS K3	performance of water treatment			
	cleaning/disinfection operation			



WTS S3a	Install and commission temporary operations equipment required to complete the project e.g. flushing pump stations, side stream filtration, cooling tower packing		
WTS S4	Assess the performance and progress of a water treatment cleaning/disinfection operation by sample analysis and make adjustments to the programme as required		

#### GROUP 7: (WTS) Health, Safety and the Environment

#### **Pass Criteria**

Apply a safety first approach for themselves and colleagues keeping themselves and others safe.

Undertake and document work place risk assessments and hazard reviews in accordance with company procedures.

#### **Distinction Criteria**

Challenge unsafe practice outside of their immediate control or responsibility and is proactive in resolving those practices e.g., produces a risk based chemical handling and transport procedure for delivery of chemicals to site

Ref.	Apprenticeship Standard Criteria		PORTFOLIO EVIDENCE REFERENCE (Apprentice Input)	
		1	2	3
WTS K4	Understand the risks involved, the relevant Health and Safety regulations associated with the project and specific requirements of the project site			
WTS S6	Produce a method statement and control scheme to manage the health, safety and environment during the various phases of a project		7	



## Appendix E: Observation Planning Forms

#### Instructions

This form has two purposes:

- 1. To help you plan a practice Observation for your apprentices
- 2. To inform EUIAS of the proposed task(s) for the live assessment

The apprentice is assessed:

- in their normal place of work, under normal working conditions
- A total of 2 hours + or 12 minutes is permitted for the practical skills observation with questioning
- Equipment and resources needed for the assessment must be in good and safe working condition

The activities should be designed to assess a broad range of the skills, knowledge and behaviours developed over the period of the apprenticeship. However, as a minimum the practical skills observation must cover the activities and KSBs listed in the Planning Form below.

EUIAS offers a service to review the employer/training provider's Observation task brief.

Task variations: If you have more than one apprentice being assessed, use the 'Practical Task variations' section of the form to indicate what the task variations that will be put in place so that apprentices are not asked to complete identical tasks.

Complete the 'Observation Planning Form' and submit it to the Service Delivery team via <a href="mailto:enquiries@euias.co.uk">enquiries@euias.co.uk</a>, for **review at least 1 month before the start** of the endpoint assessment.



### Water Treatment Technician pathway

### **Observation Planning Form**

Employer name and site address Training provider	
(if applicable)	
Standard	Water Treatment Technician
Pathway	Water treatment technician
Level	3
Location of observation	
Contact Details: Employer/training provider representative, email address and contact number overseeing the setup of the practical (documents and site).	

Use the boxes below to describe the task(s). Details for the individual KSBs can be found in the reference table at the end of this form.

The **water treatment technician** apprentice must be observed presenting the results and recommendations of a water analysis to the customer:

The task should allow the apprentice to demonstrate:

- 1. following the relevant organisational safety requirements for their self and others
- 2. completing a risk assessment
- 3. producing a work plan/method statement
- 4. checking the requirement and correct operation of resources/equipment required
- 5. identifying suitable test or application points within the system
- 6. applying the treatment programme for the system involved
- 7. interpreting the test results
- 8. assessing the implications of the results for the treatment programme
- 9. if necessary, reporting a risk or concern in the workplace to the correct individual in the organisation
- 10. giving a presentation / demonstration of treatment recommendations or programme controls to a customer



Please describe the water treatment operation
Please identify the type of water system:
Please confirm that the task will be completed under normal working conditions
Please state how the apprentice will have the opportunity to achieve the following elements
Health and Safety
☐ Follow the organisational safety requirements for themselves and others, maintaining a safe working environment and completing the task in a safe,
competent way  ☐ Complete a work task risk assessment and produce a work plan/method statement for the task(s) involved
☐ Demonstrate how they report a risk or concern in the workplace to the correct individual in the organisation
S1, S2, S3, S6, B2, B4  Statement:



## Please state how the apprentice will have the opportunity to achieve the following elements **Communication Skills** ☐ Communicate effectively with the customer/site personnel and other organisational staff involved with the task ☐ Provide clear and accurate recommendations to customer/site personnel. by discussion of the job completion report ☐ Act professionally demonstrating dependability, determination, honesty and integrity. Respect others, act ethically and contribute to sustainable development e.g. by behaving responsibly on site, reducing any impact of the task on the local environment and people, minimising waste produced and using the correct routes for waste disposal ☐ Demonstrate the presentation or demonstration of treatment recommendations or programme controls to a customer ☐ Demonstrate how they organise and carry out a review meeting with a customer and that they have imparted the correct information to the relevant people e.g. identify the relevant attendees and produce an agenda for the meeting S15, WTT S3, WTT S5, B1 Statement:



Please state how the apprentice will have the opportunity to achieve the following elements
Complete Operational Tasks ()
<ul> <li>□ Demonstrate how they check the requirement and correct operation of resources/equipment required for the task. e.g. flushing pumps are in serviceable condition</li> <li>□ Identify suitable test or application points within the system. e.g. identifies access point for external flushing pump connection</li> <li>□ Correctly apply the treatment programme for the system involved. e.g. supervises a closed system chemical flushing operation</li> <li>Statement:</li> </ul>
Performance Testing (S12)
☐ Correctly interpret the test results and assess the implications of the results for the treatment programme. e.g. identifies the most suitable recommendations for chlorine levels during a system disinfection
Statement:



Site access / Special requirements (for example: access arrangements/PPE):			
Resources (for example	 e: equipment/tools red	uired):	
		,	
Note: Provision of all eq	•	•	•
employer and must be s		good safe worki	ng condition and
certification where appli	cable		
Please state time for the	Please state time for the practical task(s)		
Note: Total duration of r	Note: Total duration of practical task(s) must be 2 hours + or – 12 minutes.		
Tyole. Total duration of practical task(s) must be 2 mours + or = 12 minutes.			
Observation – practical ta	ask(s): Include relevar	t photographs to	illustrate task(s)
			( )
EUIAS Office use only			
EDIAS Office use offig			
Date received			
Date signed off			



### Water Treatment Equipment Technician pathway

## **Observation Planning Form**

Employer name and site address Training provider (if applicable)	
Standard	Water Treatment Technician
Pathway	Water treatment equipment technician
Level	3
Location of observation	
Contact Details: Employer/training provider representative, email address and contact number overseeing the setup of the practical (documents and site).	

Use the boxes below to describe the task(s). Details for the individual KSBs can be found in the reference table at the end of this form.

The water treatment equipment technician apprentice must be observed servicing a piece of water treatment equipment.

- 1. The task should allow the apprentice to demonstrate:
- 2. Preparing for operation
- 3. Checking equipment and conditions
- 4. Identifying the water treatment equipment
- 5. Carrying out operations safely
- 6. Recording operations



Please identify the water treatment operations
Please identify the type of water system:
Thouse rachany and type of mater eyetenin
Please confirm that the task will be completed under normal working
conditions
Conditions
Please state how the apprentice will have the opportunity to achieve the
following elements
Health and Safety
☐ Follow the organisational safety requirements for themselves and others,
maintaining a safe working environment and completing the task in a safe,
competent way
☐ Complete a work task risk assessment and produce a work plan/method
statement for the task(s) involved
☐ Demonstrate how they report a risk or concern in the workplace to the correct
individual in the organisation
S1, S2, S3, S6, B2, B4
Statement:
otatement.



Please state how the apprentice will following elements	have the opportunity to achieve the
Communication Skills	
☐ Communicate effectively with the cu	stomer/site personnel and other
organisational staff involved with the	task.
☐ Provide clear and accurate recomme	endations to customer/site personnel. by
discussion of the job completion rep	ort
e.g. by behaving responsibly on site	pendability, determination, honesty and y and contribute to sustainable development, reducing any impact of the task on the hising waste produced and using the correct S15, B1
Statement:	010, 81



## Please state how the apprentice will have the opportunity to achieve the following elements Complete Operational Tasks () ☐ Demonstrate how they check the requirement and correct operation of resources/equipment required for the task. e.g. flushing pumps are in serviceable condition ☐ Identify suitable test or application points within the system. e.g. identifies access point for external flushing pump connection ☐ Correctly apply the treatment programme for the system involved. e.g. supervises a closed system chemical flushing operation ☐ Successfully complete the servicing of a piece of water treatment equipment in accordance with company procedures and relevant equipment specifications. S7, S8, S11, WTE S3 Statement: **Performance Testing (S12)** ☐ Correctly interpret the test results and assess the implications of the results for the treatment programme. e.g. identifies the most suitable recommendations for chlorine levels during a system disinfection ☐ Service a piece of water treatment equipment e.g. dosing pump in accordance with company procedures and relevant equipment specifications and test for correct operation S12, WTE S3b, WTE S4 Statement:



Site access / Special requirements (for example: access arrangements/PPE):			
Resources (for example	 e: eauipment/tools rea	uired):	
recourses (recoxemple	51	a • <b>a</b> .,.	
Note: Provision of all eq	uipment and resource	s are the respons	sibility of the
employer and must be s	•	•	•
certification where appli	cable		
Please state time for the practical task(s)			
Note: Total duration of practical task(s) must be 2 hours + or – 12 minutes.			
Observation – practical ta	ask(s): Include relevan	t photographs to	illustrate task(s)
EUIAS Office use only			
201/ to Office date offly			
Date received			
Date signed off			7



### Legionella Risk Assessor pathway

## **Observation Planning Form**

Employer name and site address Training provider (if applicable)	
Standard	Water Treatment Technician
Pathway	Legionella risk assessor
Level	3
Location of observation	
Contact Details: Employer/training provider representative, email address and contact number overseeing the setup of the practical (documents and site).	

Use the boxes below to describe the task(s). Details for the individual KSBs can be found in the reference table at the end of this form.

The **legionella risk assessor** apprentice must be observed carrying out a tank inspection

The task should allow the apprentice to demonstrate:

- 1. Confirming the scope of the assessment/review
- 2. Preparing or assessment/review
- 3. Identifying equipment / plant items to be inspected
- 4. Reviewing current conditions
- 5. Assessment of risk
- 6. Completing report and verbal discussions



Please identify the water treatment operations
Please identify the type of water system:
Please confirm that the task will be completed under normal working conditions
Please state how the apprentice will have the opportunity to achieve the
following elements
Health and Safety
☐ Follow the organisational safety requirements for themselves and others,
maintaining a safe working environment and completing the task in a safe, competent way
☐ Complete a work task risk assessment and produce a work plan/method statement for the task(s) involved
☐ Demonstrate how they report a risk or concern in the workplace to the correct individual in the organisation
S1, S2, S3, S6, B2, B4
Statement:



## Please state how the apprentice will have the opportunity to achieve the following elements **Communication Skills** ☐ Communicate effectively with the customer/site personnel and other organisational staff involved with the task. ☐ Provide clear and accurate recommendations to customer/site personnel. by discussion of the job completion report ☐ Act professionally demonstrating dependability, determination, honesty and integrity. Respect others, act ethically and contribute to sustainable development e.g. by behaving responsibly on site, reducing any impact of the task on the local environment and people, minimising waste produced and using the correct routes for waste disposal ☐ Demonstrate how they prepare and present report findings to the customer personnel and how they discuss with the customer how recommended remedial actions and changes to management controls identified in the risk assessment can be implemented S15, LRA S5, LRA S6, B1 Statement:





Site access / Special requirements (for example: access arrangements/PPE):			
Resources (for example	e: eauipment/tools rea	uired):	
Troodings (for example	s. equipment tools req	an ou).	
Note: Provision of all eq	uipment and resource	s are the respons	sibility of the
employer and must be s	•	•	•
certification where appli	cable		
Please state time for the	ne practical task(s)		
Note: Total duration of p	oractical task(s) must b	e 2 hours + or –	12 minutes.
Observation – practical ta	ask(s): Include relevan	t photographs to	illustrate task(s)
EUIAS Office use only			
2017 to Office doe offiy			
Date received			
Date signed off			7



### Water Treatment Operations Supervisor pathway

## **Observation Planning Form**

Employer name and site address Training provider (if applicable)	
Standard	Water Treatment Technician
Pathway	Water treatment operations supervisor
Level	3
Location of observation	
Contact Details: Employer/training provider representative, email address and contact number overseeing the setup of the practical (documents and site).	

Use the boxes below to describe the task(s). Details for the individual KSBs can be found in the reference table at the end of this form.

The water treatment operations supervisor apprentice must be observed supervising a team carrying out a water treatment operation

The task should allow the apprentice to demonstrate:

- 1. Supervising health and safety for a group
- 2. Ensuring the competence of staff for a work task
- 3. Managing a site operation
- 4. Leading work tasks



Please confirm that the apprentice will be supervising a team carrying	
out a water treatment operation  Size of team*	
*minimum size of team includes the apprentice plus one other person	
Please identify the water treatment operations	
□Cleaning and disinfection	
☐Chemical cleaning (Pre-commissioning, flushing, remedial)	
□Other (please identify below)	
Please identify the type of water system:	
Please confirm that the task will be completed under normal working conditions	
Please state how the apprentice will have the opportunity to achieve the	
following elements	•
Health and Safety	
☐ Follow the organisational safety requirements for themselves and others,	
maintaining a safe working environment and completing the task in a safe, competent way	
☐ Complete a work task risk assessment and produce a work plan/method	
statement for the task(s) involved	t
☐ Demonstrate how they report a risk or concern in the workplace to the correlation	eci
S1, S2, S3, S6,	B2, B4
Statement:	,



Please state how the apprentice will have the opportunity to achieve the following elements
Communication Skills
☐ Communicate effectively with the customer/site personnel and other
organisational staff involved with the task.
☐ Provide clear and accurate recommendations to customer/site personnel. by
discussion of the job completion report
☐ Act professionally demonstrating dependability, determination, honesty and
integrity. Respect others, act ethically and contribute to sustainable development
e.g. by behaving responsibly on site, reducing any impact of the task on the
local environment and people, minimising waste produced and using the correct
routes for waste disposal.
S15, B1 Statement:



## Please state how the apprentice will have the opportunity to achieve the following elements Complete Operational Tasks () ☐ Demonstrate how they check the requirement and correct operation of resources/equipment required for the task. e.g. flushing pumps are in serviceable condition ☐ Identify suitable test or application points within the system. e.g. identifies access point for external flushing pump connection ☐ Correctly apply the treatment programme for the system involved. e.g. supervises a closed system chemical flushing operation ☐ Produce suitable diagrams to direct and manage the task involved e.g. system diagram identifying sample points ☐ Service temporary equipment required for the task in accordance with company procedures and relevant equipment specifications e.g. service an external flushing pump ☐ Correctly supervise a team of water treatment operatives S7, S8, S11, WTS S1, WTS S3b, WTS S5 Statement: **Performance Testing (S12)** ☐ Correctly interpret the test results and assess the implications of the results for the treatment programme. e.g. identifies the most suitable recommendations for chlorine levels during a system disinfection S12 Statement:



Site access / Special re	equirements (for exa	mple: access arra	angements/PPE):
Resources (for example	e: equipment/tools req	uired):	
Note: Provision of all eq	uipment and resource	s are the respons	sibility of the
employer and must be s	•	•	-
certification where applic		good care norm	ig containen ana
Please state time for the	ne practical task(s)		
Note: Total duration of p	ractical task(s) must k	be 2 hours + or –	12 minutes.
Observation – practical ta	ask(s): Include relevar	ot photographs to	illustrate task(s)
	isk(s). Illolude leleval	it priotographs to	mustrate task(s)
E11140 Off:			
EUIAS Office use only			
Date received			
Date signed off			



#### Observation KSB Reference

This reference table will assist the employer and/or training provider identify the KSB.

#### Core Skills

- **S1.** Understand, comply with and implement statutory health and safety regulations with regard to the tasks being undertaken.
- **S2.** Understand and implement organisational safety requirements for themselves and others, including responsibility and supervision for safe access to water systems and the handling of chemicals.
- **S3.** Maintain a safe environment for other building occupants during water treatment operations including any relevant signage and notifications.
- **S6.** Complete work task risk assessments and develop work plans and method statements for the task(s) involved.
- **S7.** Ensure the suitability and correct operating condition of resources and equipment for the work tasks involved. This can include test equipment, chemical dosing equipment, water pumps and other specialised equipment.
- **S8.** Identification of suitable sampling and application points in a water system
- **\$11.** Application of water treatment programmes to specific water system types e.g. cooling towers, steam boilers, heating and chilled systems etc.
- **\$12**. Interpretation of test results and development of treatment programme improvements and recommendations
- **S15.** Communicate effectively. Use oral, written, electronic and IT based methods and systems for the accurate communication of technical information to other staff involved and all levels of site management. Review this information and agree actions with the relevant people involved. This can include the use, management and training with regard to electronic log systems for the storage of water system sampling and analytical results, practical demonstration of testing procedures and presentation of reports

#### Water Treatment Technician Specific Skills

**WTT S3.** Give presentations and demonstrations to customer/site personnel regarding treatment recommendations and control requirements

**WTT S5.** Organise, construct, manage and report review meetings with customers/site personnel

#### Water Treatment Equipment Technician Specific Skills

WTE S3. b. Service a piece of water treatment equipment

WTE S4. Assess the performance of a water system treatment programme

#### Legionella Risk Assessor Specific Skills

LRA S1. Carry out site/system investigations and surveys



**LRA S5.** Prepare and present the assessment report findings to customer/site personnel

**LRA S6.** Review the implementation of remedial actions recommended in the risk assessment e.g. pipework changes, insulation and review the employment of management controls e.g. temperature monitoring programmes, system analysis results

#### Water Treatment Operations Supervisor Specific Skills

**WTS S1.** Complete water system surveys and produce system diagrams appropriate for the direction and management of a cleaning/disinfection project

**WTS S3. b.** Service temporary operations equipment required to complete the project e.g. flushing pump stations, side stream filtration, cooling tower packing

**WTS S5.** Supervise a team of Water Treatment Operatives and any associated subcontractors.

#### Core Behaviours

- **B1.** Act professionally demonstrating dependability, determination, honesty and integrity. Respect others, act ethically and contribute to sustainable development.
- **B2.** Be risk aware so as to help reduce risks by checking of information, concentration on the task, and awareness of changing circumstances on activity.
- **B4.** Be prepared to work reliably and safely and supervise the safe and effective operation of others.



## Appendix F - Observation Framework Briefs

#### Instructions

Employers/training providers should use the relevant Framework Brief to provide information to the apprentice about the task(s) they will be completing for their observation assessment.

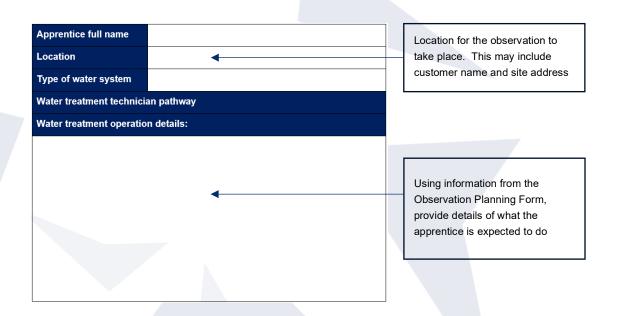
#### Each brief has 4 sections:

- Apprentice Information. Detail of the overarching requirements for the observation
- Assessment Requirements. Detail of the grading descriptors used to assess performance in the observation
- Underpinning Skills and Behaviours Assessed in the Observation. Detail of the individual criteria used to assess performance in the observation
- Task Details and Instructions. Outline structure of the activities that may
  expected to be seen in the task(s). The detail of the task should be provided
  by the employer. This should be taken from detail, in the Observation
  Planning Form (Appendix E), submitted to EUIAS

It is important to ensure that the table illustrated below is completed by the employer

#### **Quick Tip** – How to complete the form:

© 2024 Energy & Utility Skills





## Water Treatment Technician pathway

## **Apprentice Information**

Observation requirement	ents:
Assessment	You will be observed by an independent assessor on a
	one-to-one basis completing a task where you will be
	presenting the results and recommendations of a
	water analysis to the customer
Location	Usual place of work where you can work unhindered and
	under normal working conditions. Please see 'Task Details
	and Instructions' for further details.
	Site access for the assessor and any specific requirements
	must be advised in advance.
Questioning Requirements	During or after the task completion, 3 open questions will
	be asked to assess related underpinning knowledge and
	assess knowledge, skills and behaviours (KSBs) that did
	not naturally occur during the observation.
	Follow-up questions may be asked where clarification is
	required.
	See 'Underpinning skills and behaviours assessed in the
	observation' below, for details of the KSBs assessed in the
	observation.
Time Limits	Maximum total assessment time: 2 hours (+/- 12 minutes)
	The whole observation must take place within one day.
	Typically, the observation will be covered in one task, but
	may be covered over two separate tasks if required.
	Breaks may be taken during the observation, to allow you
	to move from one location to another. The clock will be
	paused during these breaks.
	Questioning will be completed within the total time allowed
	for the assessment.

© 2024 Energy & Utility Skills



Grading	Pass or Fail	
Feedback policy	The assessor is not allowed to give you feedback at any point. So unfortunately, they will not be able to give you any indication of your grade and whether you have passed or failed at the end.	
Resources	Equipment requirements to complete the task will be dependent on the activities for the task and pathway.  Provision of all equipment and resources are the responsibility of the employer and must be suitable for the task, in good safe working condition and certification where applicable, must be available for viewing such as calibration certificates, PAT tests, ladder inspections and Scafftags.	
	Relevant documents such as work instructions, manuals and risk assessments must be made available in hard copy or electronically to the assessor.  Additional resources required to carry out the task, will be task dependent. The following provides examples but is no exhaustive:  Personal Protective Equipment (PPE)  Company documentation  Identification	
	<ul> <li>Test equipment such as pH, conductivity, redox meters and photometers/comparators</li> <li>Test reagents, date checked</li> <li>Dip slides for microbiological testing</li> <li>Thermometers</li> <li>Timing device</li> <li>Test materials</li> <li>Sampling equipment (bottles/containers)</li> <li>Recording sheets/system</li> </ul>	



Observation requireme	ents:
	<ul> <li>Access equipment such as ladders and scaffolding</li> <li>Tools such as valve keys, spanners, tubing, binder probe, bucket, torch/light and camera</li> </ul>
	Any specific equipment requirements to complete the task should be detailed in the company Method Statements and made available in hard copy or electronically to the assessor.

# Assessment Requirements

The observation will be graded according to the following specific Pass descriptors. You must meet all the descriptors, detailed below, to achieve a Pass.

# Health & Safety (S1, S2, S3, S6, B2, B4)\*

- Follow the organisational safety requirements for yourself and others,
   maintaining a safe working environment and completing the task in a safe,
   competent way
- Complete a work task risk assessment and produce a work plan/method statement for the task(s) involved
- Demonstrate how you report a risk or concern in the workplace to the correct individual in the organisation

# Communication Skills (S15, B1, WTT S3, WTT S5)

- Communicate effectively with the customer/site personnel and other organisational staff involved with the task
- Provide clear and accurate recommendations to customer/site personnel.
   e.g. by discussion of the service report produced
- Act professionally demonstrating dependability, determination, honesty and integrity. Respect others, act ethically and contribute to sustainable development e.g. by behaving responsibly on site, reducing any impact of the task on the local environment and people, minimising waste produced and using the correct routes for waste disposal
- Demonstrate the presentation or demonstration of treatment recommendations or programme controls to a customer



 Demonstrate how you organise and carry out a review meeting with a customer and that you have imparted the correct information to the relevant people e.g. identify the relevant attendees and produce an agenda for the meeting

#### Complete Operational Tasks (S7, S8, S11)

- Demonstrate how you check the requirement and correct operation of resources/equipment required for the task. E.g. test equipment is calibrated and reagents are in date
- Identify suitable test or application points within the system. E.g. identify sample point for closed water system
- Correctly apply the treatment programme for the system involved. E.g. identify the most suitable bleed point for a cooling system

# Performance Testing (S12)

 Correctly interpret the test results and assess the implications of the results for the treatment programme. E.g. identify the most suitable recommendations for a low treatment level in a closed system

# \*Underpinning skills and behaviours assessed in the observation

Further guidance on each of the criteria, detailed below, is provided in the Water Treatment Technician Specification, pages 20-43.

Core/ Pathway Specific	Skills / Behaviour Statements
Core	S1. Understand, comply with and implement statutory health and safety regulations with regard to the tasks being undertaken
Core	S2. Understand and implement organisational safety requirements for themselves and others, including responsibility and supervision for safe access to water systems and the handling of chemicals
Core	S3. Maintain a safe environment for other building occupants during water treatment operations including any relevant signage and notifications



Core/ Pathway Specific	Skills / Behaviour Statements	
Core	S6. Complete work task risk assessments and develop work plans and method statements for the task(s) involved	
Core	S7. Ensure the suitability and correct operating condition of resources and equipment for the work tasks involved. This can include test equipment, chemical dosing equipment, water pumps and other specialised equipment	
Core	S8. Identification of suitable sampling and application points in a water system	
Core	S11. Application of water treatment programmes to specific water system types e.g. cooling towers, steam boilers, heating and chilled systems etc.	
Core	S12. Interpretation of test results and development of treatment programme improvements and recommendations	
Core	S15. Communicate effectively. Use oral, written, electronic and IT based methods and systems for the accurate communication of technical information to other staff involved and all levels of site management. Review this information and agree actions with the relevant people involved. This can include the use, management and training with regard to electronic log systems for the storage of water system sampling and analytical results, practical demonstration of testing procedures and presentation of reports	
Core	B1. Act professionally demonstrating dependability, determination, honesty and integrity. Respect others, act ethically and contribute to sustainable development	
Core	B2. Be risk aware so as to help reduce risks by checking of information, concentration on the task, and awareness of changing circumstances on activity	
Core	B4. Be prepared to work reliably and safely, and supervise the safe and effective operation of others	
WTT	WTT S3. Give presentations and demonstrations to customer/site personnel regarding treatment recommendations and control requirements	
WTT	WTT S5. Organise, construct, manage and report review meetings with customers/site personnel	



#### Task Details and Instructions

It is your responsibility to read the assignment carefully and to understand what is required. You can seek clarification from the Independent Assessor if unsure of the requirements.

You will be required to demonstrate the ability and take responsibility for the following activities, where appropriate:

- Supervision of health and safety of the team and other personnel who may be affected by the task
- Communicating health and safety requirements to the team
- Ensure the competence of the team for the work task e.g. training records.
- Plan and communicate the site operation to the team
- Checking and maintaining equipment, resources and working conditions during the operation
- Leading the work task and providing support to the team
- Ensure that work task risk assessments and company method statements are adhered to
- Deal promptly and effectively with problems that may arise and report any issues to the relevant people
- Complete company documentation in accordance with company operating procedures and provide the documentation to the relevant people
- Ensure the workplace is left as originally found. Supervise cleaning and storage of equipment and supervise the safe collection and disposal of any waste produced

You should prepare the following information in readiness to be provided to the assessor in advance of the observation:

- Site access / Special requirements information e.g. access arrangements/PPE
- Relevant company documentation e.g. company procedures, processes, practises, RAMS, handbooks and policies



The following detail is to be completed by the employer/training provider:

Apprentice full name		
Location		
Type of water system		
Water treatment technicia	n pathway	
Water treatment operation	n details:	



# Water Treatment Equipment Technician pathway Apprentice Information

Observation requirement	ents:
Assessment	You will be observed by an independent assessor on a
	one-to-one basis completing a task where you will be
	servicing a piece of water treatment equipment
Location	Usual place of work where you can work unhindered and
	under normal working conditions. Please see 'Task Details
	and Instructions' for further details.
	Site access for the assessor and any specific requirements
	must be advised in advance.
Questioning Requirements	During or after the task completion, 3 open questions will
	be asked to assess related underpinning knowledge and
	assess knowledge, skills and behaviours (KSBs) that did
	not naturally occur during the observation.
	Follow-up questions may be asked where clarification is
	required.
	See 'Underpinning skills and behaviours assessed in the
	observation' below, for details of the KSBs assessed in the
	observation.
Time Limits	Maximum total assessment time: 2 hours (+/- 12 minutes)
	The whole observation must take place within one day.
	Typically, the observation will be covered in one task, but
	may be covered over two separate tasks if required.
	Breaks may be taken during the observation, to allow you
	to move from one location to another. The clock will be
	paused during these breaks.
	Questioning will be completed within the total time allowed
	for the assessment.

© 2024 Energy & Utility Skills



Pass or Fail  The assessor is not allowed to give you feedback at any point. So unfortunately, they will not be able to give you any indication of your grade and whether you have passed or failed at the end.  Equipment requirements to complete the task will be dependent on the activities for the task and pathway.  Provision of all equipment and resources are the responsibility of the employer and must be suitable for the task, in good safe working condition and certification where applicable, must be available for viewing such as calibration certificates, PAT tests, ladder inspections and Scafftags.
point. So unfortunately, they will not be able to give you any indication of your grade and whether you have passed or failed at the end.  Equipment requirements to complete the task will be dependent on the activities for the task and pathway.  Provision of all equipment and resources are the responsibility of the employer and must be suitable for the task, in good safe working condition and certification where applicable, must be available for viewing such as calibration certificates, PAT tests, ladder inspections and
dependent on the activities for the task and pathway.  Provision of all equipment and resources are the responsibility of the employer and must be suitable for the task, in good safe working condition and certification where applicable, must be available for viewing such as calibration certificates, PAT tests, ladder inspections and
Relevant documents such as work instructions, manuals and risk assessments must be made available in hard copy or electronically to the assessor.  Additional resources required to carry out the task, will be task dependent. The following provides examples but is not exhaustive:
<ul> <li>Personal Protective Equipment (PPE)</li> <li>Company documentation</li> <li>Identification</li> <li>Test equipment such as pH, conductivity, redox meters and photometers/comparators</li> <li>Test reagents, date checked</li> <li>Dip slides for microbiological testing</li> <li>Thermometers</li> <li>Timing device</li> <li>Test materials</li> <li>Sampling equipment (bottles/containers)</li> </ul>



Observation requireme	ents:
	<ul> <li>Access equipment such as ladders and scaffolding</li> <li>Tools such as valve keys, spanners, tubing, binder probe, bucket, torch/light and camera</li> </ul>
	Any specific equipment requirements to complete the task should be detailed in the company Method Statements and made available in hard copy or electronically to the assessor.

# Assessment Requirements

The observation will be graded according to the following specific Pass descriptors. You must meet all the descriptors, detailed below, to achieve a Pass.

# Health & Safety (S1, S2, S3, S6, B2, B4)\*

- Follow the organisational safety requirements for yourself and others,
   maintaining a safe working environment and completing the task in a safe,
   competent way
- Complete a work task risk assessment and produce a work plan/method statement for the task(s) involved
- Demonstrate how you report a risk or concern in the workplace to the correct individual in the organisation

## Communication Skills (S15, B1)

- Communicate effectively with the customer/site personnel and other organisational staff involved with the task
- Provide clear and accurate recommendations to customer/site personnel.
   e.g. by discussion of the service report produced
- Act professionally demonstrating dependability, determination, honesty and integrity. Respect others, act ethically and contribute to sustainable development e.g. by behaving responsibly on site, reducing any impact of the task on the local environment and people, minimising waste produced and using the correct routes for waste disposal



# Complete Operational Tasks (S7, S8, S11, WTE S3)

- Demonstrate how you check the requirement and correct operation of resources/equipment required for the task. E.g. have the correct equipment manual and spare parts for the task
- Identify suitable test or application points within the system. E.g. identify suitable access point for a softener installation
- Correctly apply the treatment programme for the system involved. E.g. install
  the most suitable dosing pump for a chemical application
- Successfully complete the servicing of a piece of water treatment equipment in accordance with company procedures and relevant equipment specifications

# Performance Testing (S12, WTE S3b, WTE S4)

- Correctly interpret the test results and assess the implications of the results for the treatment programme. E.g. identify the most suitable recommendations for hardness slippage through a softener
- Service a piece of water treatment equipment e.g. dosing pump in accordance with company procedures and relevant equipment specifications and test for correct operation

# \*Underpinning skills and behaviours assessed in the observation

Further guidance on each of the criteria, detailed below, is provided in the Water Treatment Technician Specification, pages 20-43.

Core/ Pathway Specific	Skills / Behaviour Statements
Core	S1. Understand, comply with and implement statutory health and safety regulations with regard to the tasks being undertaken
Core	S2. Understand and implement organisational safety requirements for themselves and others, including responsibility and supervision for safe access to water systems and the handling of chemicals
Core	S3. Maintain a safe environment for other building occupants during water treatment operations including any relevant signage and notifications



Core/	Skills / Behaviour Statements
Pathway Specific	
Core	S6. Complete work task risk assessments and develop work plans and method statements for the task(s) involved
Core	S7. Ensure the suitability and correct operating condition of resources and equipment for the work tasks involved. This can include test equipment, chemical dosing equipment, water pumps and other specialised equipment
Core	S8. Identification of suitable sampling and application points in a water system
Core	S11. Application of water treatment programmes to specific water system types e.g. cooling towers, steam boilers, heating and chilled systems etc.
Core	S12. Interpretation of test results and development of treatment programme improvements and recommendations
Core	S15. Communicate effectively. Use oral, written, electronic and IT based methods and systems for the accurate communication of technical information to other staff involved and all levels of site management. Review this information and agree actions with the relevant people involved. This can include the use, management and training with regard to electronic log systems for the storage of water system sampling and analytical results, practical demonstration of testing procedures and presentation of reports
Core	B1. Act professionally demonstrating dependability, determination, honesty and integrity. Respect others, act ethically and contribute to sustainable development
Core	B2. Be risk aware so as to help reduce risks by checking of information, concentration on the task, and awareness of changing circumstances on activity
Core	B4. Be prepared to work reliably and safely, and supervise the safe and effective operation of others
WTE	WTE S3. b. Service a piece of water treatment equipment
WTE	WTE S4. Assess the performance of a water system treatment programme



## Task Details and Instructions

It is your responsibility to read the assignment carefully and to understand what is required. You can seek clarification from the Independent Assessor if unsure of the requirements.

You will be required to demonstrate the ability and take responsibility for the following activities, where appropriate:

- Prepare for operation
- Check equipment and conditions
- Identify the water treatment equipment
- Carry out operations safely
- Record operations

You should prepare the following information in readiness to be provided to the assessor in advance of the observation:

- Site access / Special requirements information e.g. access arrangements/PPE
- Relevant company documentation e.g. company procedures, processes, practises, RAMS, handbooks and policies



The following detail is to be completed by the employer/training provider:

Apprentice full name	
Location	
Type of water system	
Water treatment equipme	nt technician pathway
Water treatment operation	details:



# Legionella Risk Assessor pathway Apprentice Information

Observation requireme	ents:
Assessment	You will be observed by an independent assessor on a
	one-to-one basis completing a task where you will be
	carrying out a tank inspection.
Location	Usual place of work where you can work unhindered and
	under normal working conditions. Please see 'Task Details
	and Instructions' for further details.
	Site access for the assessor and any specific requirements
	must be advised in advance.
Questioning Requirements	During or after the task completion, 3 open questions will
	be asked to assess related underpinning knowledge and
	assess knowledge, skills and behaviours (KSBs) that did
	not naturally occur during the observation.
	Follow-up questions may be asked where clarification is
	required.
	See 'Underpinning skills and behaviours assessed in the
	observation' below, for details of the KSBs assessed in the
	observation.
Time Limits	Maximum total assessment time: 2 hours (+/- 12 minutes)
	The whole observation must take place within one day.
	Typically, the observation will be covered in one task, but
	may be covered over two separate tasks if required.
	Breaks may be taken during the observation, to allow you
	to move from one location to another. The clock will be
	paused during these breaks.
	Questioning will be completed within the total time allowed
	for the assessment.

© 2024 Energy & Utility Skills



Grading	Pass or Fail
Feedback policy	The assessor is not allowed to give you feedback at any point. So unfortunately, they will not be able to give you any indication of your grade and whether you have passed or failed at the end.
Resources	Equipment requirements to complete the task will be dependent on the activities for the task and pathway.  Provision of all equipment and resources are the
	responsibility of the employer and must be suitable for the task, in good safe working condition and certification where applicable, must be available for viewing such as calibration certificates, PAT tests, ladder inspections and Scafftags.
	Relevant documents such as work instructions, manuals and risk assessments must be made available in hard copy or electronically to the assessor.
	Additional resources required to carry out the task, will be task dependent. The following provides examples but is not exhaustive:
	<ul><li>Personal Protective Equipment (PPE)</li><li>Company documentation</li><li>Identification</li></ul>
	<ul> <li>Test equipment such as pH, conductivity, redox meters and photometers/comparators</li> <li>Test reagents, date checked</li> <li>Dip slides for microbiological testing</li> <li>Thermometers</li> </ul>
	<ul> <li>Timing device</li> <li>Test materials</li> <li>Sampling equipment (bottles/containers)</li> <li>Recording sheets/system</li> </ul>



Observation requireme	ents:
	<ul> <li>Access equipment such as ladders and scaffolding</li> <li>Tools such as valve keys, spanners, tubing, binder probe, bucket, torch/light and camera</li> </ul>
	Any specific equipment requirements to complete the task should be detailed in the company Method Statements and made available in hard copy or electronically to the assessor.

# Assessment Requirements

The observation will be graded according to the following specific Pass descriptors. You must meet all the descriptors, detailed below, to achieve a Pass.

# Health & Safety (S1, S2, S3, S6, B2, B4)\*

- Follow the organisational safety requirements for yourself and others,
   maintaining a safe working environment and completing the task in a safe,
   competent way
- Complete a work task risk assessment and produce a work plan/method statement for the task(s) involved
- Demonstrate how you report a risk or concern in the workplace to the correct individual in the organisation

## Communication Skills (S15, B1, LRA S5, LRA S6)

- Communicate effectively with the customer/site personnel and other organisational staff involved with the task
- Provide clear and accurate recommendations to customer/site personnel.
   e.g. through discussion of the risk assessment report
- Act professionally demonstrating dependability, determination, honesty and integrity. Respect others, act ethically and contribute to sustainable development e.g. by behaving responsibly on site, reducing any impact of the task on the local environment and people, minimising waste produced and using the correct routes for waste disposal



 Demonstrate how you prepare and present findings to the customer personnel and how you discuss with the customer how recommended remedial actions and changes to management controls identified in the risk assessment can be implemented

#### Complete Operational Tasks (S7, S8, S11)

- Demonstrate how you check the requirement and correct operation of resources/equipment required for the task. E.g. know if step ladders are required for access and have access to them if required
- Identify suitable test or application points within the system. E.g. identify suitable point in system to take a microbiological sample
- Correctly apply the treatment programme for the system involved. E.g. can identify the suitable temperature monitoring points within a system

# Performance Testing (S12, LRA S1)

- Correctly interpret the test results and assess the implications of the results for the treatment programme. E.g. identify the most suitable recommendations for low hot water temperature
- Carry out water storage tank investigation/survey in accordance with company procedures

# \*Underpinning skills and behaviours assessed in the observation

Further guidance on each of the criteria, detailed below, is provided in the Water Treatment Technician Specification, pages 20-43.

Core/ Pathway Specific	Skills / Behaviour Statements
Core	S1. Understand, comply with and implement statutory health and safety regulations with regard to the tasks being undertaken
Core	S2. Understand and implement organisational safety requirements for themselves and others, including responsibility and supervision for safe access to water systems and the handling of chemicals



0 /	
Core/	Skills / Behaviour Statements
Pathway	
Specific	
Core	S3. Maintain a safe environment for other building occupants during water treatment operations including any relevant signage and notifications
Core	S6. Complete work task risk assessments and develop work plans and method statements for the task(s) involved
Core	S7. Ensure the suitability and correct operating condition of resources and equipment for the work tasks involved. This can include test equipment, chemical dosing equipment, water pumps and other specialised equipment
Core	S8. Identification of suitable sampling and application points in a water system
Core	S11. Application of water treatment programmes to specific water system types e.g. cooling towers, steam boilers, heating and chilled systems etc.
Core	S12. Interpretation of test results and development of treatment programme improvements and recommendations
Core	S15. Communicate effectively. Use oral, written, electronic and IT based methods and systems for the accurate communication of technical information to other staff involved and all levels of site management. Review this information and agree actions with the relevant people involved. This can include the use, management and training with regard to electronic log systems for the storage of water system sampling and analytical results, practical demonstration of testing procedures and presentation of reports
Core	B1. Act professionally demonstrating dependability, determination, honesty and integrity. Respect others, act ethically and contribute to sustainable development
Core	B2. Be risk aware so as to help reduce risks by checking of information, concentration on the task, and awareness of changing circumstances on activity
Core	B4. Be prepared to work reliably and safely, and supervise the safe and effective operation of others
LRA	LRA S1. Carry out site/system investigations and surveys
LRA	LRA S5. Prepare and present the assessment report findings to customer/site personnel



Core/ Pathway Specific	Skills / Behaviour Statements
LRA	LRA S6. Review the implementation of remedial actions recommended in the risk assessment e.g. pipework changes, insulation and review the employment of management controls e.g. temperature monitoring programmes, system analysis results

#### Task Details and Instructions

It is your responsibility to read the assignment carefully and to understand what is required. You can seek clarification from the Independent Assessor if unsure of the requirements.

You will be required to demonstrate the ability and take responsibility for the following activities, where appropriate:

- Confirm the scope of the assessment/review
- Prepare for assessment/review
- Initially identify equipment / plant items to be inspected, and re-check against site method statement.
- Safely follow the task method statement and report findings
- Review current conditions
- Carry out assessment of risk
- Complete report and verbal discussions

You should prepare the following information in readiness to be provided to the assessor in advance of the observation:

- Site access / Special requirements information e.g. access arrangements/PPE
- Relevant company documentation e.g. company procedures, processes, practises, RAMS, handbooks and policies



The following detail is to be completed by the employer/training provider:

Apprentice full name		
Location		
Type of water system		
Legionella risk assessor	pathway	
Water treatment operation	n details:	



# Water Treatment Operations Supervisor pathway Apprentice Information

Observation req	uirements:
Assessment	You will be observed by an independent assessor on a
	one-to-one basis completing a task where you will be
	supervising a team carrying out a water treatment
	operation.
Location	Usual place of work where you can work unhindered and
	under normal working conditions. Please see 'Task Details
	and Instructions' for further details.
	Site access for the assessor and any specific requirements
	must be advised in advance.
Questioning Require	ements During or after the task completion, 3 open questions will
	be asked to assess related underpinning knowledge and
	assess knowledge, skills and behaviours (KSBs) that did
	not naturally occur during the observation.
	Follow-up questions may be asked where clarification is
	required.
	See 'Underpinning skills and behaviours assessed in the
	observation' below, for details of the KSBs assessed in the
	observation.
Time Limits	Maximum total assessment time: 2 hours (+/- 12 minutes)
Time Limits	Waximum total assessment time. 2 hours (17- 12 minutes)
	The whole observation must take place within one day.
	Typically, the observation will be covered in one task, but
	may be covered over two separate tasks if required.
	,
	Breaks may be taken during the observation, to allow you
	to move from one location to another. The clock will be
	paused during these breaks.



Observation require	ments:
	Questioning will be completed within the total time allowed
	for the assessment.
Grading	Pass or Fail
Feedback policy	The assessor is not allowed to give you feedback at any point. So unfortunately, they will not be able to give you any indication of your grade and whether you have passed or failed at the end.
Resources	Equipment requirements to complete the task will be dependent on the activities for the task and pathway.
	Provision of all equipment and resources are the responsibility of the employer and must be suitable for the task, in good safe working condition and certification where applicable, must be available for viewing such as calibration certificates, PAT tests, ladder inspections and Scafftags.
	Relevant documents such as work instructions, manuals and risk assessments must be made available in hard copy or electronically to the assessor.
	Additional resources required to carry out the task, will be task dependent. The following provides examples but is no exhaustive:
	<ul><li>Personal Protective Equipment (PPE)</li><li>Company documentation</li><li>Identification</li></ul>
	<ul> <li>Test equipment such as pH, conductivity, redox meters and photometers/comparators</li> <li>Test reagents, date checked</li> </ul>
	<ul> <li>Dip slides for microbiological testing</li> <li>Thermometers</li> <li>Timing device</li> </ul>

© 2024 Energy & Utility Skills



# Sampling equipment (bottles/containers) Recording sheets/system Access equipment such as ladders and scaffolding Tools such as valve keys, spanners, tubing, binder probe, bucket, torch/light and camera Any specific equipment requirements to complete the task should be detailed in the company Method Statements and made available in hard copy or electronically to the

# Assessment Requirements

The observation will be graded according to the following specific Pass descriptors. You must meet all the descriptors, detailed below, to achieve a Pass.

assessor.

# Health & Safety (S1, S2, S3, S6, B2, B4)\*

- Follow the organisational safety requirements for yourself and others, maintaining a safe working environment and completing the task in a safe, competent way
- Complete a work task risk assessment and produce a work plan/method statement for the task(s) involved
- Demonstrate how you report a risk or concern in the workplace to the correct individual in the organisation

# Communication Skills (S15, B1)

- Communicate effectively with the customer/site personnel and other organisational staff involved with the task
- Provide clear and accurate recommendations to customer/site personnel.
   e.g. by discussion of the job completion report
- Act professionally demonstrating dependability, determination, honesty and integrity. Respect others, act ethically and contribute to sustainable development e.g. by behaving responsibly on site, reducing any impact of the



- task on the local environment and people, minimising waste produced and using the correct routes for waste disposal
- Demonstrate the presentation or demonstration of treatment recommendations or programme controls to a customer
- Demonstrate how you organise and carry out a review meeting with a customer and that you have imparted the correct information to the relevant people e.g. identify the relevant attendees and produce an agenda for the meeting

## Complete Operational Tasks (S7, S8, S11, WTS S1, WTS S3b, WTS S5)

- Demonstrate how you check the requirement and correct operation of resources/equipment required for the task. E.g. flushing pumps are in serviceable condition
- Identify suitable test or application points within the system. E.g. identify access point for external flushing pump connection
- Correctly apply the treatment programme for the system involved. E.g. supervise a closed system chemical flushing operation
- Produce suitable diagrams to direct and manage the task involved e.g. system diagram identifying sample points
- Service temporary equipment required for the task in accordance with company procedures and relevant equipment specifications e.g. service an external flushing pump
- Correctly supervise a team of water treatment operatives

## Performance Testing (S12)

 Correctly interpret the test results and assess the implications of the results for the treatment programme. E.g. identify the most suitable recommendations for chlorine levels during a system disinfection

\*Underpinning skills and behaviours assessed in the observation

Further guidance on each of the criteria, detailed below, is provided in the Water Treatment Technician Specification, pages 20-43.



Corol	Skille / Behaviour Statements
Core/	Skills / Behaviour Statements
Pathway	
Specific	
Core	S1. Understand, comply with and implement statutory health and safety regulations with regard to the tasks being undertaken
Core	S2. Understand and implement organisational safety requirements for themselves and others, including responsibility and supervision for safe access to water systems and the handling of chemicals
Core	S3. Maintain a safe environment for other building occupants during water treatment operations including any relevant signage and notifications
Core	S6. Complete work task risk assessments and develop work plans and method statements for the task(s) involved
Core	S7. Ensure the suitability and correct operating condition of resources and equipment for the work tasks involved. This can include test equipment, chemical dosing equipment, water pumps and other specialised equipment
Core	S8. Identification of suitable sampling and application points in a water system
Core	S11. Application of water treatment programmes to specific water system types e.g. cooling towers, steam boilers, heating and chilled systems etc.
Core	S12. Interpretation of test results and development of treatment programme improvements and recommendations
Core	S15. Communicate effectively. Use oral, written, electronic and IT based methods and systems for the accurate communication of technical information to other staff involved and all levels of site management. Review this information and agree actions with the relevant people involved. This can include the use, management and training with regard to electronic log systems for the storage of water system sampling and
	analytical results, practical demonstration of testing procedures and presentation of reports
Core	B1. Act professionally demonstrating dependability, determination, honesty and integrity. Respect others, act ethically and contribute to sustainable development
Core	B2. Be risk aware so as to help reduce risks by checking of information, concentration on the task, and awareness of changing circumstances on activity



Core/ Pathway Specific	Skills / Behaviour Statements
Core	B4. Be prepared to work reliably and safely, and supervise the safe and effective operation of others
WTS	WTS S1. Complete water system surveys and produce system diagrams appropriate for the direction and management of a cleaning/disinfection project
WTS	WTS S3. b. Service temporary operations equipment required to complete the project e.g. flushing pump stations, side stream filtration, cooling tower packing
WTS	WTS S5. Supervise a team of Water Treatment Operatives and any associated subcontractors

# Task Details and Instructions

It is your responsibility to read the assignment carefully and to understand what is required. You can seek clarification from the Independent Assessor if unsure of the requirements.

You should prepare the following information in readiness to be provided to the assessor in advance of the observation:

- Supervise health and safety for a group
- Ensure the competence of staff for a work task
- Manage a site operation
- Lead work tasks

You should prepare the following information in readiness to be provided to the assessor in advance of the observation:

- Site access / Special requirements information e.g. access arrangements/PPE
- Relevant company documentation e.g. company procedures, processes, practises, RAMS, handbooks and policies



The following detail is to be completed by the employer/training provider:

Apprentice full name			
Location			
Type of water system			
Water treatment operation	ns supervisor pa	thway	
Water treatment operation	n details:		



# Appendix G: Practice Observation Templates

Employers/training providers are recommended to arrange for apprentices to carry out a practice observation prior to end-point assessment.

#### Instructions

This should be read in conjunction with the WTT Specification.

This template has been designed to help the suitable person playing part of the independent assessor and has three purposes:


- 1. To prepare for a practice assessment
- Designed to holistically assess a broad range of the skills, knowledge and behaviours developed over the period of the apprenticeship by the apprentice
- 3. To provide feedback to the apprentice in preparation for the live assessment

#### The assessor should:

© 2024 Energy & Utility Skills

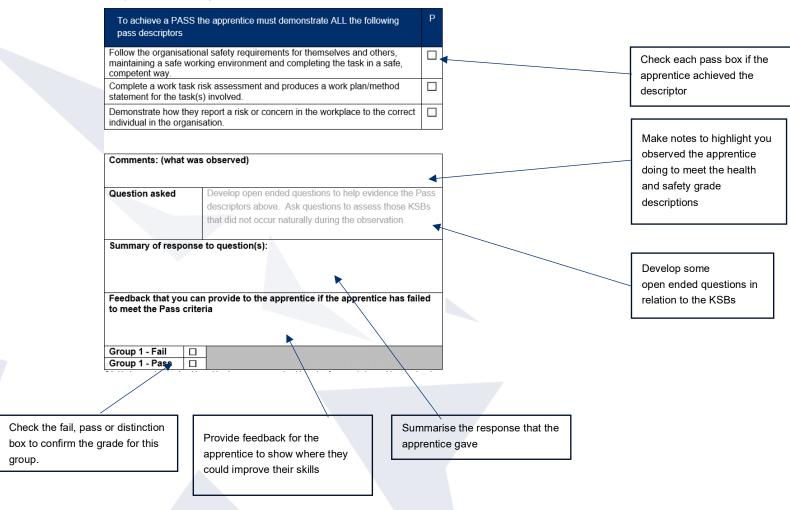
complete the form below which has two parts to assess the apprentice's observation

# **Quick Tip** – How to complete the form below:





Group 1: Health and Safety





# Water Treatment Technician Observation

Name of Apprentice		
☐Apprentice ID checked		
Are Reasonable Adjustments required? Yes □ No □ Please give details		
Location of Observation		
Full Name of Assessor		
Date of Observation		
Start Time		
End Time		
Assessor additional comments		
Please indicate the apprentice's p	rovisional overall grade	Grade
(F/P):		

#### Please Note:

To achieve a Pass, the Apprentice must achieve all the pass descriptors.

Fail: the apprentice does not demonstrate all the pass descriptors.



## Introduction

At the start of the practical observation the Assessor will:

- Introduce themselves
- Confirm their role
- Provide apprentice with information on the format of the observation, including the timescales they will be working to.

(The Assessor can share the grading guidance with the apprentice as this appears in the assessment plan)

The apprentice will:

- Give their full name
- Their date of birth
- Their employer name
- Confirm they are prepared for the practical observation; and confirm they can continue with the practical observation.

The apprentice will be asked to show their identification to the Assessor prior to beginning the assessment

# Important points to inform the apprentice

- If at any point during the practical observation you perform an unsafe act/task which contravenes Health and Safety, I will immediately stop the observation.
- Please do not judge anything by me taking notes and you should not infer anything positive or negative from how long the practical observation lasts.
- Ensure that your mobile is turned off or placed somewhere where you will not be interrupted during the practical observation.



#### **Assessor Guidance**

# Delivery

**Water Treatment Technician** option: the apprentice must be observed presenting the results and recommendations of a water analysis to the customer.

**Water Treatment Equipment Technician** option: the apprentice must be observed servicing a piece of water treatment equipment.

Legionella Risk Assessor option: the apprentice must be observed carrying out a tank inspection

**Water Treatment Operations Supervisor** option: the apprentice must be observed supervising a team carrying out a water treatment operation.

The observation with questions must take two hours+/- 12 minutes...

During or after the task completion, 3 open questions must be asked to assess related underpinning knowledge and assess knowledge, skills and behaviours that did not naturally occur during the observation.

Follow-up questions can be asked where clarification is required. The time for questioning is included in the overall assessment time.

Answers to questions, must be documented.

#### **Additional Questions**

As only naturally occurring work is observed, those criteria that the apprentice did not have the opportunity to demonstrate can be assessed using relevant questions. Please identify any alternative questions used.



# Water Treatment Technician pathway



## Group 1: Health and Safety

To achieve a PASS the apprentice must demonstrate ALL the following pass descriptors		
	onal safety requirements for themselves and others, orking environment and completing the task in a safe,	
Complete a work tas statement for the tas	k risk assessment and produces a work plan/method k(s) involved.	
Demonstrate how the individual in the orga	ey report a risk or concern in the workplace to the correct nisation.	
Comments: (what w	vas observed)	
Question asked	Develop open ended questions to help evidence the P descriptors above. Ask questions to assess those KSI that did not occur naturally during the observation	
Summary of respon	se to question(s):	
Feedback that you of to meet the Pass cr	can provide to the apprentice if the apprentice has faile iteria	ed
Group 1 - Fail		
Group 1 - Pass		

- **S1.** Understand, comply with and implement statutory health and safety regulations with regard to the tasks being undertaken
- **S2.** Understand and implement organisational safety requirements for themselves and others, including responsibility and supervision for safe access to water systems and the handling of chemicals
- **S3.** Maintain a safe environment for other building occupants during water treatment operations including any relevant signage and notifications
- **S6.** Complete work task risk assessments and develop work plans and method statements for the task(s) involved
- **B2.** Be risk aware so as to help reduce risks by checking of information, concentration on the task, and awareness of changing circumstances on activity
- B4. Be prepared to work reliably and safely, and supervise the safe and effective operation of others



# Group 2: Communication skills

To achieve a PASS the apprentice must demonstrate ALL the following pass descriptors	Р
Communicate effectively with the customer/site personnel and other organisational staff involved with the task	
Provide clear and accurate recommendations to customer/site personnel. e.g. by discussion of the service report produced.	
Act professionally demonstrating dependability, determination, honesty and integrity. Respect others, act ethically and contribute to sustainable development e.g. by behaving responsibly on site, reducing any impact of the task on the local environment and people, minimising waste produced and using the correct routes for waste disposal	
Demonstrate the presentation or demonstration of treatment recommendations or programme controls to a customer	
Demonstrate how they organise and carry out a review meeting with a customer and that they have imparted the correct information to the relevant people e.g. identify the relevant attendees and produce an agenda for the meeting	
Comments: (what was observed)	
Question asked Develop open ended questions to help evidence th	е
Pass descriptors above. Ask questions to assess	
those KSBs that did not occur naturally during the	
observation	
Summary of response to question(s):	
Feedback that you can provide to the apprentice if the apprentice has faile to meet the Pass criteria	ed
Group 2 - Fail	
Group 2 - Pass	

**S15.** Communicate effectively. Use oral, written, electronic and IT based methods and systems for the accurate communication of technical information to other staff involved and all levels of site management. Review this information and agree actions with the relevant people involved. This can



include the use, management and training with regard to electronic log systems for the storage of water system sampling and analytical results, practical demonstration of testing procedures and presentation of reports

**B1.** Act professionally demonstrating dependability, determination, honesty and integrity. Respect others, act ethically and contribute to sustainable development.

**WTT S3.** Give presentations and demonstrations to customer/site personnel regarding treatment recommendations and control requirements

WTT S5. Organise, construct, manage and report review meetings with customers/site personnel

#### Group 3: Complete operational tasks

To achieve a PASS the apprentice must demonstrate ALL the following pass descriptors	Р
Demonstrate how they check the requirement and correct operation of resources/equipment required for the task. e.g. test equipment is calibrated and reagents are in date.	
Identify suitable test or application points within the system. e.g. identifies sample point for closed water system.	
Correctly apply the treatment programme for the system involved. e.g. identifies the most suitable bleed point for a cooling system.	

Comments: (what	t was observed)
Question asked	Develop open ended questions to help evidence the
	Pass descriptors above. Ask questions to assess
	those KSBs that did not occur naturally during the
	observation
Summary of resp	onse to question(s):
Feedback that yo	u can provide to the apprentice if the apprentice has failed
to meet the Pass	criteria
Group 3 - Fail	
Group 3 - Pass	



- **S7**. Ensure the suitability and correct operating condition of resources and equipment for the work tasks involved. This can include test equipment, chemical dosing equipment, water pumps and other specialised equipment.
- **S8**. Identification of suitable sampling and application points in a water system
- **S11**. Application of water treatment programmes to specific water system types e.g. cooling towers, steam boilers, heating and chilled systems etc.

# Group 4: Performance testing

© 2024 Energy & Utility Skills

To achieve a PA pass descriptors	SS the apprentice must demonstrate ALL the following	Р
for the treatment p	the test results and assess the implications of the results rogramme. nost suitable recommendations for a low treatment level in	
Comments: (what	t was observed)	
Question asked	Pass descriptors above. Ask questions to assess those KSBs that did not occur naturally during the observation	h p
Summary of resp	onse to question(s):	
Feedback that you to meet the Pass	u can provide to the apprentice if the apprentice has failed criteria	d
Group 4 - Fail		
Group 4 - Pass		

**S12.** Interpretation of test results and development of treatment programme improvements and recommendations



# Water Treatment Equipment Technician pathway



#### Group 1: Health and Safety

Follow the organisational safety requirements for themselves and others, maintaining a safe working environment and completing the task in a safe, competent way.  Complete a work task risk assessment and produces a work plan/method statement for the task(s) involved.  Demonstrate how they report a risk or concern in the workplace to the correct individual in the organisation.  Comments: (what was observed)  Question asked  Develop open ended questions to help evidence the Pass descriptors above. Ask questions to assess those KSBs that did not occur naturally during the observation  Summary of response to question(s):  Feedback that you can provide to the apprentice if the apprentice has failed to meet the Pass criteria  Group 1 - Fail	To achieve a PASS tl pass descriptors	ne apprentice must demonstrate ALL the following	Р	
Statement for the task(s) involved.	maintaining a safe work	maintaining a safe working environment and completing the task in a safe,		
Comments: (what was observed)  Question asked  Develop open ended questions to help evidence the Pass descriptors above. Ask questions to assess those KSBs that did not occur naturally during the observation  Summary of response to question(s):  Feedback that you can provide to the apprentice if the apprentice has failed to meet the Pass criteria	•	·		
Question asked  Develop open ended questions to help evidence the Pass descriptors above. Ask questions to assess those KSBs that did not occur naturally during the observation  Summary of response to question(s):  Feedback that you can provide to the apprentice if the apprentice has failed to meet the Pass criteria				
Question asked  Develop open ended questions to help evidence the Pass descriptors above. Ask questions to assess those KSBs that did not occur naturally during the observation  Summary of response to question(s):  Feedback that you can provide to the apprentice if the apprentice has failed to meet the Pass criteria	Comments: (what was	observed)		
Pass descriptors above. Ask questions to assess those KSBs that did not occur naturally during the observation  Summary of response to question(s):  Feedback that you can provide to the apprentice if the apprentice has failed to meet the Pass criteria	Comments: (what was	observed)		
those KSBs that did not occur naturally during the observation  Summary of response to question(s):  Feedback that you can provide to the apprentice if the apprentice has failed to meet the Pass criteria	Question asked		1e	
Summary of response to question(s):  Feedback that you can provide to the apprentice if the apprentice has failed to meet the Pass criteria  Group 1 - Fail		Pass descriptors above. Ask questions to assess		
Summary of response to question(s):  Feedback that you can provide to the apprentice if the apprentice has failed to meet the Pass criteria  Group 1 - Fail		those KSBs that did not occur naturally during the	į	
Feedback that you can provide to the apprentice if the apprentice has failed to meet the Pass criteria  Group 1 - Fail		observation		
to meet the Pass criteria  Group 1 - Fail	Summary of response	to question(s):		
to meet the Pass criteria  Group 1 - Fail				
to meet the Pass criteria  Group 1 - Fail				
to meet the Pass criteria  Group 1 - Fail				
to meet the Pass criteria  Group 1 - Fail	Feedback that you car	n provide to the apprentice if the apprentice has faile	ed	
	Group 1 - Fail			
	Group 1 - Pass			

- **S1.** Understand, comply with and implement statutory health and safety regulations with regard to the tasks being undertaken
- **S2.** Understand and implement organisational safety requirements for themselves and others, including responsibility and supervision for safe access to water systems and the handling of chemicals
- **S3.** Maintain a safe environment for other building occupants during water treatment operations including any relevant signage and notifications
- **S6.** Complete work task risk assessments and develop work plans and method statements for the task(s) involved
- **B2.** Be risk aware so as to help reduce risks by checking of information, concentration on the task, and awareness of changing circumstances on activity
- **B4.** Be prepared to work reliably and safely, and supervise the safe and effective operation of others



#### Group 2: Communication skills

To achieve a PASS the apprentice must demonstrate ALL the following pass descriptors	Р
Communicate effectively with the customer/site personnel and other organisational staff involved with the task	
Provide clear and accurate recommendations to customer/site personnel. e.g. by discussion of the service report produced.	
Act professionally demonstrating dependability, determination, honesty and integrity. Respect others, act ethically and contribute to sustainable development e.g. by behaving responsibly on site, reducing any impact of the task on the local environment and people, minimising waste produced and using the correct routes for waste disposal	

Comments: (what	was c	observed)
Question asked		Develop open ended questions to help evidence the
	I	Pass descriptors above. Ask questions to assess
	1	those KSBs that did not occur naturally during the
		observation
Summary of response	onse t	o question(s):
Feedback that you	ı can	provide to the apprentice if the apprentice has failed
to meet the Pass	criteria	a
7		
Group 2 - Fail		
Group 2 - Pass		

**S15.** Communicate effectively. Use oral, written, electronic and IT based methods and systems for the accurate communication of technical information to other staff involved and all levels of site management. Review this information and agree actions with the relevant people involved. This can include the use, management and training with regard to electronic log systems for the storage of water system sampling and analytical results, practical demonstration of testing procedures and presentation of reports

**B1.** Act professionally demonstrating dependability, determination, honesty and integrity. Respect others, act ethically and contribute to sustainable development.



#### Group 3: Complete operational tasks

To achieve a PASS the pass descriptors	ne apprentice must demonstrate ALL the following	P
resources/equipment re	check the requirement and correct operation of quired for the task ipment manual and spare parts for the task.	
1	application points within the system. ccess point for a softener installation.	
	tment programme for the system involved. itable dosing pump for a chemical application.	
	he servicing of a piece of water treatment equipment pany procedures and relevant equipment	
Comments: (what was	observed)	
Question asked	Develop open ended questions to help evidence the	ie
	Pass descriptors above. Ask questions to assess	
	those KSBs that did not occur naturally during the	
	observation	
Summary of response	to question(s):	
Feedback that you can to meet the Pass crite	n provide to the apprentice if the apprentice has faileria	ed
Group 3 - Fail		
Group 3 - Pass		

WTE S3. Service a piece of water treatment equipment

**S7**. Ensure the suitability and correct operating condition of resources and equipment for the work tasks involved. This can include test equipment, chemical dosing equipment, water pumps and other specialised equipment.

**S8**. Identification of suitable sampling and application points in a water system

**S11**. Application of water treatment programmes to specific water system types e.g. cooling towers, steam boilers, heating and chilled systems etc.



## Group 4: Performance testing

To achieve a PASS the pass descriptors	ne apprentice must demonstrate ALL the following	Р
for the treatment progra	est results and assess the implications of the results imme. suitable recommendations for hardness slippage	
•	r treatment equipment e.g. dosing pump in any procedures and relevant equipment specifications ration	
Comments: (what was	s observed)	
Question asked	Develop open ended questions to help evidence the	ie
	Pass descriptors above. Ask questions to assess	
	those KSBs that did not occur naturally during the	ļ
	observation	
Summary of response	to question(s):	
Feedback that you can to meet the Pass crite	n provide to the apprentice if the apprentice has faile ria	ed
Group 4 - Fail		
Group 4 - Pass		

**S12.** Interpretation of test results and development of treatment programme improvements and recommendations

WTE S3. b. Service a piece of water treatment equipment

WTE S4. Assess the performance of a water system treatment programme



## Legionella Risk Assessor pathway



#### Group 1: Health and Safety

To achieve a PASS the apprentice must demonstrate ALL the following pass descriptors	Р
Follow the organisational safety requirements for themselves and others, maintaining a safe working environment and completing the task in a safe, competent way.	
Complete a work task risk assessment and produces a work plan/method statement for the task(s) involved.	
Demonstrate how they report a risk or concern in the workplace to the correct individual in the organisation.	

Comments: (what	was observed)
Question asked	Develop open ended questions to help evidence the Pass descriptors above. Ask questions to assess those KSBs that did not occur naturally during the observation
Summary of rocky	onse to question(s):
ouninary of respo	snac to question(a).
Feedback that you to meet the Pass	u can provide to the apprentice if the apprentice has failed criteria
Group 1 - Fail	
Group 1 - Pass	

- **S1.** Understand, comply with and implement statutory health and safety regulations with regard to the tasks being undertaken
- **S2.** Understand and implement organisational safety requirements for themselves and others, including responsibility and supervision for safe access to water systems and the handling of chemicals
- **S3.** Maintain a safe environment for other building occupants during water treatment operations including any relevant signage and notifications
- **S6.** Complete work task risk assessments and develop work plans and method statements for the task(s) involved
- **B2.** Be risk aware so as to help reduce risks by checking of information, concentration on the task, and awareness of changing circumstances on activity
- **B4.** Be prepared to work reliably and safely, and supervise the safe and effective operation of others



## Group 2: Communication skills

To achieve a PASS the apprentice must demonstrate ALL the following pass descriptors	Р
Communicate effectively with the customer/site personnel and other organisational staff involved with the task	
Provide clear and accurate recommendations to customer/site personnel. e.g. through discussion of the risk assessment report.	
Act professionally demonstrating dependability, determination, honesty and integrity. Respect others, act ethically and contribute to sustainable development e.g. by behaving responsibly on site, reducing any impact of the task on the local environment and people, minimising waste produced and using the correct routes for waste disposal	
Demonstrate how they prepare and present report findings to the customer personnel and how they discuss with the customer how recommended remedial actions and changes to management controls identified in the risk assessment can be implemented	

Comments: (what	was observed)
Question asked	Develop open ended questions to help evidence the
	Pass descriptors above. Ask questions to assess
	those KSBs that did not occur naturally during the
	observation
Summary of response	onse to question(s):
Feedback that you	can provide to the apprentice if the apprentice has failed
to meet the Pass	
O 0 Fail	
Group 2 - Fail	
Group 2 - Pass	

**S15.** Communicate effectively. Use oral, written, electronic and IT based methods and systems for the accurate communication of technical information to other staff involved and all levels of site management. Review this information and agree actions with the relevant people involved. This can include the use, management and training with regard to electronic log systems for the storage of



water system sampling and analytical results, practical demonstration of testing procedures and presentation of reports

**B1.** Act professionally demonstrating dependability, determination, honesty and integrity. Respect others, act ethically and contribute to sustainable development.

**WTT S3.** Give presentations and demonstrations to customer/site personnel regarding treatment recommendations and control requirements

WTT S5. Organise, construct, manage and report review meetings with customers/site personnel

LRA S5. Prepare and present the assessment report findings to customer/site personnel

**LRA S6.** Review the implementation of remedial actions recommended in the risk assessment e.g. pipework changes, insulation and review the employment of management controls e.g. temperature monitoring programmes, system analysis results

#### Group 3: Complete operational tasks

pass descriptors	ie apprentice must demonstrate ALL the following	
resources/equipment re	check the requirement and correct operation of equired for the task.  rs are required for access and has access to them if	
•	application points within the system. oint in system to take a microbiological sample.	
	tment programme for the system involved. able temperature monitoring points within a system.	
Comments: (what was	s observed)	
Question asked	Develop open ended questions to help evidence the	16
	Pass descriptors above. Ask questions to assess	
	those KSBs that did not occur naturally during the	)
	observation	
Summary of response	to question(s):	
Feedback that you can to meet the Pass crite	n provide to the apprentice if the apprentice has fail ria	ed
Group 3 - Fail		
Group 3 - Pass 📗		



- **S7**. Ensure the suitability and correct operating condition of resources and equipment for the work tasks involved. This can include test equipment, chemical dosing equipment, water pumps and other specialised equipment.
- **S8**. Identification of suitable sampling and application points in a water system
- **S11**. Application of water treatment programmes to specific water system types e.g. cooling towers, steam boilers, heating and chilled systems etc.

### Group 4: Performance testing

To achieve a PASS pass descriptors	the apprentice must demonstrate ALL the following	Р
Correctly interpret the test results and assess the implications of the results for the treatment programme. e.g. identifies the most suitable recommendations for low hot water temperature.		
Carry out water storage company procedures	e tank investigation/survey in accordance with	
Comments: (what wa	as observed)	
Question asked	Develop open ended questions to help evidence the Pass descriptors above. Ask questions to assess those KSBs that did not occur naturally during the observation	
Summary of respons	se to question(s):	
Feedback that you ca to meet the Pass crit	an provide to the apprentice if the apprentice has fail eria	ed
Group 4 - Fail □ Group 4 - Pass □		

**\$12.** Interpretation of test results and development of treatment programme improvements and recommendations

LRA S1. Carry out site/system investigations and surveys



# Water Treatment Operations Supervisor pathway



#### Group 1: Health and Safety

To achieve a PASS the apprentice must demonstrate ALL the following pass descriptors	Р
Follow the organisational safety requirements for themselves and others, maintaining a safe working environment and completing the task in a safe, competent way.	
Complete a work task risk assessment and produces a work plan/method statement for the task(s) involved.	
Demonstrate how they report a risk or concern in the workplace to the correct individual in the organisation.	

Comments: (what	was observed)
Question asked	Develop open ended questions to help evidence the
	Pass descriptors above. Ask questions to assess
	those KSBs that did not occur naturally during the
	observation
Summary of response	onse to question(s):
Feedback that you	u can provide to the apprentice if the apprentice has failed
to meet the Pass	criteria
Group 1 - Fail	
Group 1 - Pass	

- **S1.** Understand, comply with and implement statutory health and safety regulations with regard to the tasks being undertaken
- **S2.** Understand and implement organisational safety requirements for themselves and others, including responsibility and supervision for safe access to water systems and the handling of chemicals
- **S3.** Maintain a safe environment for other building occupants during water treatment operations including any relevant signage and notifications
- **S6.** Complete work task risk assessments and develop work plans and method statements for the task(s) involved
- **B2.** Be risk aware so as to help reduce risks by checking of information, concentration on the task, and awareness of changing circumstances on activity
- **B4.** Be prepared to work reliably and safely, and supervise the safe and effective operation of others



#### Group 2: Communication skills

To achieve a PASS the apprentice must demonstrate ALL the following pass descriptors	Р
Communicate effectively with the customer/site personnel and other organisational staff involved with the task	
Provide clear and accurate recommendations to customer/site personnel. e.g. by discussion of the job completion report	
Act professionally demonstrating dependability, determination, honesty and integrity. Respect others, act ethically and contribute to sustainable development e.g. by behaving responsibly on site, reducing any impact of the task on the local environment and people, minimising waste produced and using the correct routes for waste disposal	

Comments: (what	was observed)
Question asked	Develop open ended questions to help evidence the
	Pass descriptors above. Ask questions to assess
	those KSBs that did not occur naturally during the
	observation
Summary of response	onse to question(s):
Feedback that you	u can provide to the apprentice if the apprentice has failed
to meet the Pass	criteria
Group 2 - Fail	
Group 2 - Pass	

**S15.** Communicate effectively. Use oral, written, electronic and IT based methods and systems for the accurate communication of technical information to other staff involved and all levels of site management. Review this information and agree actions with the relevant people involved. This can include the use, management and training with regard to electronic log systems for the storage of water system sampling and analytical results, practical demonstration of testing procedures and presentation of reports

**B1.** Act professionally demonstrating dependability, determination, honesty and integrity. Respect others, act ethically and contribute to sustainable development.



## Group 3: Complete operational tasks

To achieve a PASS the apprentice must demonstrate ALL the following pass descriptors				
Demonstrate how they check the requirement and correct operation of resources/equipment required for the task. e.g. flushing pumps are in serviceable condition.				
Identify suitable test or application points within the system. e.g. identifies access point for external flushing pump connection.				
	atment programme for the system involved. ed system chemical flushing operation.			
Produce suitable diagr	rams to direct and manage the task involved e.g. fying sample points			
	ripment required for the task in accordance with and relevant equipment specifications e.g. service an			
Correctly supervise a t	eam of water treatment operatives			
		<u>,                                    </u>		
Comments: (what wa	s observed)			
Question asked	Develop open ended questions to help evidence the	10		
	Pass descriptors above. Ask questions to assess			
	those KSBs that did not occur naturally during the	ļ		
	observation			
Summary of respons	e to question(s):			
	• • • • •			
7				
Feedback that you ca	an provide to the apprentice if the apprentice has fail	ed		
to meet the Pass crit	eria			
Group 3 - Fail				
Group 3 - Pass				



- **\$7**. Ensure the suitability and correct operating condition of resources and equipment for the work tasks involved. This can include test equipment, chemical dosing equipment, water pumps and other specialised equipment.
- **\$8**. Identification of suitable sampling and application points in a water system
- **S11**. Application of water treatment programmes to specific water system types e.g. cooling towers, steam boilers, heating and chilled systems etc.

### Group 4: Performance testing

To achieve a PA pass descriptors	SS the apprentice must demonstrate ALL the following	P
for the treatment pr	nost suitable recommendations for chlorine levels during a	
Comments: (what	was observed)	
Question asked	Pass descriptors above. Ask questions to assess those KSBs that did not occur naturally during the observation	
	onse to question(s):	
Feedback that you to meet the Pass	u can provide to the apprentice if the apprentice has faile criteria	ed
Group 4 - Fail		
Group 4 - Pass		

**\$12.** Interpretation of test results and development of treatment programme improvements and recommendations



## Appendix H: Practice Professional Discussion Templates

Employers/training providers are recommended to arrange for apprentices to carry out a practice Professional Discussion prior to end-point assessment.

#### Instructions

This should be read in conjunction with the WTT Specification.

This template has been designed to help the suitable person playing part of the independent assessor and has three purposes:

- 4. To prepare for a practice assessment
- 5. Designed to holistically assess a broad range of the skills, knowledge and behaviours developed over the period of the apprenticeship by the apprentice
- 6. To provide feedback to the apprentice in preparation for the live assessment

#### The assessor should:

- complete the form below which has two parts to assess the apprentice's Professional Discussion.
- review the apprentice's portfolio of evidence before the practice assessment

#### **Quick Tip** – How to complete the form below:

Name of Apprentice			It is importar	nt to ensure that the
☐ Apprentice ID checked				ted is completed by
Are Reasonable Adjustments required? Yes □ No □ Please give details			the assessor	·.
Location of Practice Professional Discussion Full Name of Assessor				
Date of Practice Professional Discussion			-	
Start Time				
End Time  Assessor additional comments				The assessor should write additional comments to support the preliminary grade
Please indicate the apprentice's proto(F/P/D):	visional overall grade	Overall grade		decision.



#### Health, Safety and the Environment

descriptors	hieve ALL the following pass	Achieved	Distinction Apprentices must achieve ALL the pass descriptors plus ALL a minimum of FOUR distinction descriptors Demonstrate an understanding of where to improve Health and Safety within their workplace, including		Achieved		Check each pass/distinction box if the apprentice achieved the descriptor
Demonstrate where	they have contributed to the perational solution to a health		Health and Safety within their workplace, including actions taken e.g. where reduced hazards minimised the risk to health or improved the system integrity		actions taken e.g. where reduced hazards minimised the risk to health or improved the system		
requirements of a Wa	alth and Safety and compliance ater Treatment Technician e.g., /ork Act, L8, BS 2486, BS 8552						Include the page number of where the evidence has been observed and meets
Timeline reference	4		Portfolio reference				the descriptors
Develop open ended	questions to help evidence the	Pass descrip	uestions otor for 'Health, Safety a n Questions	and the Environment'	•		
Develop open ended	questions to help evidence the			afety and the Environment'			Develop some
Fail		Pass		Distinction			open ended questions in relation to the KSBs
Summary of respon	ises		_				relation to the KSBS
Feedback for the ap	pprentice		*				
CS4 They should be a	able to contribute to the develop	nent of opera	ational solutions and im	provements e.g., safer working p	oractices		Check the fail, pass or distinction box to confirm the grade
Record the time to asked.	app		how where they their answers and	Summarise the respo	onse that the	] [	for this group.

EUIAS Level 3 End-point Assessment for Water Treatment Technician Supporting Documents V1.0 QAN: 610/3491/5 – ST0453/AP01 V1.0 © 2024 Energy & Utility Skills



#### Water Treatment Technician

Name of Apprentice		
☐ Apprentice ID checked		
Are Reasonable Adjustments required? Yes □ No □ Please give details		
Location of Practice Professional Discussion		
Full Name of Assessor		
Date of Practice Professional Discussion		
Start Time		
End Time		
Assessor additional comments		
Please indicate the apprentice's prov (F/P/D):	visional overall grade	Overall grade

#### **Please Note:**

To achieve a Pass, the Apprentice must achieve all the pass descriptors, according to the selected job role.

To achieve a Distinction, the Apprentice must achieve all the pass descriptors plus 4 out of 6 of the distinction descriptors.

Fail: the apprentice does not demonstrate the pass descriptors



#### Introduction

At the start of the interview the Independent Assessor will:

- Introduce themselves
- State the date of the interview
- Request and confirm ID from the apprentice
- Provide apprentice with information on the format of the interview with questions, including the timescales they will be working to.

## The apprentice will:

- Confirm their full name
- Confirm their date of birth
- Give their employer name
- Confirm their location and that no one else is present in the room, if remote apprentice to pan camera 360°
- Confirm they are prepared for the interview; and confirm they can continue with the interview
- Confirm that the evidence within the portfolio relates to the KSB's that will be assessed during the interview.

The apprentice will be asked to show their identification to the Independent Assessor prior to beginning the assessment

## Important points to inform the apprentice

- Please do not judge anything by the notes being taken, nor infer anything positive or negative from how long the interview lasts
- We are not allowed to give you feedback at any point. So unfortunately, we will not be able to give you any indication of your grade and whether you have passed or failed at the end
- Please ensure that your mobile is switched off or somewhere where you will not be interrupted during the interview
- Sign placed on the door of the interview room. Interview in progress 'Do not disturb'
- This interview will be fully recorded for the purpose of audit and quality assurance



#### **Assessor Guidance**

### **Delivery**

The interview will last 90 minutes.

This is an Assessor led professional discussion. You must be in full control. Time management is key! If the apprentice veers off track, they need to be reined back in

You must ask a minimum of 19 questions.

You must include distinction questions to give the apprentice the opportunity to demonstrate the KSBs to distinction grade. You must ask enough questions to ensure each descriptor is achieved. There must be good evidence for each descriptor. The purpose of the questions is to cover the following themes:

- Health, Safety and the Environment
- Workplace attitude
- Resource management

The following themes will be assessed in the context of the apprentice's occupational context:

- Water system surveys, water system requirements and treatment programme design
- Evaluate the water treatment programme options for an application
- Water treatment programme operational performance and assessment

The **Water Treatment Technician** occupational context does not have any additional occupationally focussed Health, Safety and the Environment questions.

The **Water Treatment Equipment** occupational context will have some occupationally focussed Health, Safety and the Environment questions.



#### **Assessor Guidance**

The **Water Treatment Operations Supervisor** occupational context will have some occupationally focussed Health, Safety and the Environment questions.

The **Water Treatment Operations Supervisor** occupational context will have some occupationally focussed Health, Safety and the Environment questions.

Please work through the sections in the order they appear within this document.

Answers to questions, must be recorded. Timeline each question to the recording. Only log the time for the start of each question asked.

Additional follow-up questions are allowed to seek clarification and to make a judgement against grading descriptors Adapt the questions to the apprentice's circumstances following your review of their portfolio evidence Supply brief written notes where each descriptor has been met

If the apprentice does not achieve a descriptor, provide written notes that you can feed back to the apprentice to help the apprentice prepare for the live Professional Discussion.

At the end of the interview -Thank the apprentice for their time and wish them good luck



# Water Treatment Technician pathway



### **Health, Safety and the Environment**

Pass Apprentices must achieve ALL the following pass descriptors	Achieved		ieve ALL the pass descriptors plus UR distinction descriptors	Achieved
Comply with company practices, processes and procedures associated with safety		Demonstrate an understanding of where to improve Health and Safety within their workplace, including actions taken e.g. where reduced hazards minimised the risk to health or improved the system integrity		
Demonstrate where they have contributed to the development of an operational solution to a health and safety issue				
Identify the main Health and Safety and compliance requirements of a Water Treatment Technician e.g., Health & Safety at Work Act, L8, BS 2486, BS 8552 etc				
Timeline reference		Portfolio reference		
	Pass Q	uestions		
Develop open ended questions to help evidence the Pa	ss descriptor fo	r 'Health, Safety and th	e Environment'	
	Distinction	Questions		
Develop open ended questions to help evidence the Dis	tinction descrip	otor for 'Health, Safety a	and the Environment'	
Fail 🗆	Pass		Distinction	
Summary of responses				
Feedback for the apprentice				

CS4 They should be able to contribute to the development of operational solutions and improvements e.g., safer working practices



## Workplace attitude

Pass Apprentices must achieve ALL the following pass descriptors	Achieved	Distinction Apprentices must achieve ALL the pass descriptors plus ALL a minimum of FOUR distinction descriptors	Achieved
Describe when they have operated as an effective team member and taken responsibility, e.g., when they have made independent decisions and suggested workplace improvements		Demonstrate a clear development plan, outlining choices and opportunities available beyond the completion of the apprenticeship. e.g., personal review/assessment of their career progression potential with current employer	
Describe the company's policy on ethics, equality and diversity, explaining why this is important, and illustrate this with an example of how they have effectively maintained a good relationship with either a colleague, client, supplier or member of the public		and within the industry as a whole and what is required to achieve those goals	
Demonstrate they have been receptive to feedback, willing to learn new skills and adapted to change			
Demonstrate how they have assessed personal training needs in order to maintain a satisfactory level of competence in their job role e.g., when they have requested external OEM training or specific H&S training e.g., confined spaces			
Timeline reference		Portfolio reference	
	Pass Q	uestions	
Develop open ended questions to help evidence the Pass	descriptor fo	or 'Workplace attitude'	



	Distinction Questions	
Develop open ended questions to help eviden	ce the Distinction descriptor for 'Workplace a	attitude'
Fail 🗆	Pass □	Distinction
Summary of responses		
Feedback for the apprentice		

CS16 Maintain level of competence commensurate with job role. Identify and recognise personal training needs and undertake suitable training when required. Complete and record CPD necessary to maintain and enhance competence

**CB3** Display a self-disciplined, self-motivated, proactive approach to work, willing to make independent decisions and develop solutions and improvements to work practices

CB5 Be prepared to work effectively and efficiently maintaining good relationships with colleagues, clients, suppliers and the public.

CB6 Be receptive to feedback, willing to learn new skills and adjust to change.

CB7 Demonstrate adherence to corporate policies on ethics, equality and diversity.



## **Resource Management**

Pass Apprentices must achieve ALL the following pass descriptors	Achieved		eve ALL the pass descriptors plus UR distinction descriptors	Achieved
Explain how their work process, use of resources and management of time is effective. e.g., LRA describes the necessary site communication channels for access arrangements		time and resource man themselves and their e	ng of the importance of effective nagement and the implications to employer. e.g., cost to the te visits, missing materials and	
Timeline reference		Portfolio reference		
	Pass Q	uestions		
Develop open ended questions to help evidence the Pass	descriptor fo	or 'Resource Manageme	nt'	
	Distinction	Questions		
Develop open ended questions to help evidence the Distir	nction descrip	otor for 'Resource Mana	gement'	
Fail 🗆	Pass		Distinction	
Summary of responses			,	
Feedback for the apprentice				



**CS5** Gather system data to enable the correct selection of operational resources that may be required e.g., access equipment (ladders, scaffold or cherry picker).

**CS14** Use resources effectively including their own time management, the appropriate competence of staff chosen for the operation involved, the efficient use of staff resources and management of equipment required for specific work tasks.



## Water system surveys, water system requirements and treatment programme design

Pass Apprentices must achieve ALL the following pass descriptors	Achieved	Distinction Apprentices must achieve ALL the pass descriptors plus ALL a minimum of FOUR distinction descriptors		Achieved	
Describe the information to be obtained during a water system survey to enable a water treatment programme to be designed e.g., water make up type, water usage, system operation		Explain the risks and implications of failure to follow the correct design principles and the likely problems that will occur. e.g., corrosion/scale reducing plant efficiency and lifespan			
Demonstrate how they have correctly applied an understanding of the water treatment requirements for specific water system. e.g., by explaining programme design calculations and conclusions	Describe the maintenance and monitoring programme that can be employed to ensure the continued suitability of the treatment programme. e.g., corrosion monitoring of high risk metals within the system				
Demonstrate how they use the information gathered to design a water treatment programme to meet the requirements, specification or guidance provided, e.g., by explaining the programme design calculations and conclusions					
Timeline reference		Portfolio reference			
Pass Questions					
Develop open ended questions to help evidence the Pass descriptor for 'Water system surveys, water system requirements and treatment programme design'					
Distinction Questions					
Develop open ended questions to help evidence the Distinction descriptor for 'Water system surveys, water system requirements and treatment programme design'					
Fail	Pass		Distinction		

QAN: 610/3491/5 – ST0453/AP01 V1.0 © 2024 Energy & Utility Skills



Summary of responses		
Feedback for the apprentice		

WTT K1. Understand the water treatment requirements of specific water systems e.g., steam boilers, cooling towers etc.

WTT S1. Design, specify and recommend chemical water treatment programmes taking account of water supply quality and system operating conditions



## Evaluate the water treatment programme options for an application

Pass Apprentices must achieve ALL the following pass descriptors	Achieved	Distinction Apprentices must achieve ALL the pass descriptors plus ALL a minimum of FOUR distinction descriptors	Achieved	
Describe the chemical treatment options available for a specific water treatment application e.g., nitrite versus molybdate as a corrosion inhibitor		Demonstrate how they have evaluated the benefits and drawbacks of different treatment programme options and		
Describe the physical treatment options available for a specific water treatment application e.g., hard water versus softened water make up for a cooling system		Demonstrate an understanding of the commercial cost implications of treatment options. e.g., through explanation of the comparison of cost benefits of the options in a quotation		
Demonstrate how they have assessed the suitability of the chemical water treatment options in order to solve a technical problem they have encountered e.g., by explanation of the programme design calculations and conclusions		Explain the implications of selecting an unsuitable treatment option and how this could be rectified. e.g., incorrect biocide for a closed water system		
Demonstrate how they have assessed the suitability of the physical water treatment options in order to solve a technical problem they have encountered e.g., by explanation of the programme design calculations and conclusions				
Timeline reference		Portfolio reference		
Pass Questions				
Develop open ended questions to help evidence the Pass descriptor for 'Evaluate the water treatment programme options for an application'				

© 2024 Energy & Utility Skills



Distinction Questions		
Develop open ended questions to help evidend application'	ce the Distinction descriptor for 'Evaluate the	e water treatment programme options for an
Fail □	Pass	Distinction
Summary of responses		
Feedback for the apprentice		

WTT K2 Understand the treatment options available for specific water systems e.g. pre-treatment plant, chemical treatment etc WTT S2a Evaluate the suitability of alternative physical water treatment programmes for specific water systems and applications WTT S2b Evaluate the suitability of alternative chemical water treatment programmes for specific water systems and applications



## Water treatment programme operational performance and assessment

Pass Apprentices must ach descriptors	ieve ALL the following pass	Achieved	Distinction Apprentices must achieve ALL the pass descriptors plus ALL a minimum of FOUR distinction descriptors		Achieved
Describe the correct performance criteria for the programme type, the tests to be completed and the correct equipment to be used when performing this task e.g. calcium balance to monitor scale inhibition				implications of poor treatment nce. e.g., corrosion/scale reducing espan	
			Demonstrate an understanding of the potential improvements that could be made to the programme		
that has been comple	ndations arrived at. e.g. by		and evaluate the benefits of those improvements e.g., changing from non-oxidising biocide programme to oxidising biocide		
Timeline reference			Portfolio reference		
Pass Qu	estions				
Develop open ended questions to help evidence the Pass descriptor for 'Water treatment programme operational performance and assessment'					
Distinct	on Questions				
Develop open ended questions to help evidence the Distinction descriptor for 'Water treatment programme operational performance and assessment'					
Fail		Pass		Distinction	
Summary of respons	ses				

QAN: 610/3491/5 – ST0453/AP01 V1.0 © 2024 Energy & Utility Skills



#### Feedback for the apprentice

CS9 Assessment of relevant test parameters and sampling plan for specific water systems

CS10 Performance assessment and evaluation of water system conditions and operations utilising specific monitoring equipment

CS13 Identify, evaluate and resolve practical and technical problems encountered, assess suitability of the chemical and physical water treatment options employed and implement the required improvements to the treatment programme or service delivery

WTT K3a Acquire the knowledge required to assess the performance of water treatment programmes

WTT K3b Acquire the knowledge required to recommend improvements to water treatment programmes

WTT S4 Assess the performance of a water system treatment programmes and provide recommendations for improvement



Additional follow up questions	Apprentice Response			
	Timeline reference:		Portfolio reference:	
	Timeline reference:		Portfolio reference:	
	Timeline reference:		Portfolio reference:	



Water Treatment Equipment Technician pathway



## **Health, Safety and the Environment**

Pass Apprentices must achieve ALL the following pass descriptors	Achieved	Distinction Apprentices must achieve ALL the pass descriptors plus ALL a minimum of FOUR distinction descriptors	Achieved		
Comply with company practices, processes and procedures associated with safety		Demonstrate an understanding of where to improve Health and Safety within their workplace, including			
Demonstrate where they have contributed to the development of an operational solution to a health and safety issue		actions taken e.g. where reduced hazards minimised the risk to health or improved the system integrity			
Identify the main Health and Safety and compliance requirements of a Water Treatment Technician e.g., Health & Safety at Work Act, L8, BS 2486, BS 8552 etc		Challenge unsafe practice outside of their immediate control or responsibility and is proactive in resolving those practices e.g., transport of equipment from point of			
Apply a safety first approach for themselves and colleagues keeping themselves and others safe		delivery to the site of installation			
Undertake and document work place risk assessments and hazard reviews in accordance with company procedures					
Describe how to supervise the health and safety of a team e.g., ensure all members of the team have the appropriate PPE for the task to be performed					
Timeline reference		Portfolio reference			
	Pass Questions				
Develop open ended questions to help evidence the Pass descriptor for 'Health, Safety and the Environment'					



	Distinction Questions			
Develop open ended questions to help evidence the Distinction descriptor for 'Health, Safety and the Environment'				
Fail 🗆	Pass □	Distinction		
Summary of responses		·		
Feedback for the apprentice				

**CS4** They should be able to contribute to the development of operational solutions and improvements e.g., safer working practices **WTE S5** Supervise a team and manage the health, safety and environment of a water treatment equipment installation and/or operation



#### Workplace attitude

Pass Apprentices must achieve ALL the following pass descriptors	Achieved	Distinction Apprentices must achieve ALL the pass descriptors plus ALL a minimum of FOUR distinction descriptors	Achieved		
Describe when they have operated as an effective team member and taken responsibility, e.g., when they have made independent decisions and suggested workplace improvements		Demonstrate a clear development plan, outlining choices and opportunities available beyond the completion of the apprenticeship. e.g., personal review/assessment of their career progression potential with current employer			
Describe the company's policy on ethics, equality and diversity, explaining why this is important, and illustrate this with an example of how they have effectively maintained a good relationship with either a colleague, client, supplier or member of the public		and within the industry as a whole and what is required to achieve those goals			
Demonstrate they have been receptive to feedback, willing to learn new skills and adapted to change					
Demonstrate how they have assessed personal training needs in order to maintain a satisfactory level of competence in their job role e.g., when they have requested external OEM training or specific H&S training e.g., confined spaces					
Timeline reference		Portfolio reference			
	Pass Q	uestions			
Develop open ended questions to help evidence the Pass	Develop open ended questions to help evidence the Pass descriptor for 'Workplace attitude'				
	Distinction	Questions			

© 2024 Energy & Utility Skills



Develop open ended questions to help eviden	ce the Distinction descriptor for 'Workplace a	attitude'	
Fail □	Pass	Distinction	
Summary of responses		,	
Feedback for the apprentice			

**CS16** Maintain level of competence commensurate with job role. Identify and recognise personal training needs and undertake suitable training when required. Complete and record CPD necessary to maintain and enhance competence

**CB3** Display a self-disciplined, self-motivated, proactive approach to work, willing to make independent decisions and develop solutions and improvements to work practices

**CB5** Be prepared to work effectively and efficiently maintaining good relationships with colleagues, clients, suppliers and the public.

CB6 Be receptive to feedback, willing to learn new skills and adjust to change.

CB7 Demonstrate adherence to corporate policies on ethics, equality and diversity.



#### **Resource Management**

Pass Apprentices must ach descriptors	ieve ALL the following pass	Achieved	Distinction Apprentices must achieve ALL the pass descriptors plus ALL a minimum of FOUR distinction descriptors		Achieved
management of time i	ne necessary site communication		Show an understanding of the importance of effective time and resource management and the implications to themselves and their employer. e.g., cost to the employer of aborted site visits, missing materials and call backs		
Timeline reference			Portfolio reference		
		Pass Q	uestions		
Develop open ended	questions to help evidence the Pass	s descriptor fo	or 'Resource Managem	ent'	
		Distinction	Questions		
Develop open ended	questions to help evidence the Disti	nction descrip	otor for 'Resource Mana	agement'	
Fail		Pass		Distinction	
Summary of responses					
Feedback for the app	prentice				

**CS5** Gather system data to enable the correct selection of operational resources that may be required e.g., access equipment (ladders, scaffold or cherry picker).

**CS14** Use resources effectively including their own time management, the appropriate competence of staff chosen for the operation involved, the efficient use of staff resources and management of equipment required for specific work tasks.

EUIAS Level 3 End-point Assessment for Water Treatment Technician Supporting Documents V1.0 QAN: 610/3491/5 – ST0453/AP01 V1.0

© 2024 Energy & Utility Skills



#### Water system surveys, water system requirements and treatment programme design

Pass Apprentices must achieve ALL the following pass descriptors	Achieved	Distinction Apprentices must achieve ALL the pass descriptors plus ALL a minimum of FOUR distinction descriptors	Achieved	
Describe the information to be obtained during a water system survey to enable a water equipment installation to be designed e.g., water make up type, water usage, quality requirements		Explain the risks and implications of failure to follow the correct design principles and the likely problems that will occur e.g., poor water quality causing deterioration of final product		
Demonstrate how they have correctly applied an understanding of the water treatment requirements for a specific water system e.g., by explaining programme design calculations and conclusions		Describe the maintenance and monitoring programme that can be employed to ensure the continued suitability of the treatment programme. e.g., regenerant usage profile and cost reduction		
Demonstrate how they use the information gathered to design a water treatment installation. e.g., by explaining programme design calculations and conclusions				
Demonstrate the knowledge required to install specific water treatment equipment e.g., electrical requirements for a softener installation, or the service parts required				
Describe how they have installed and commissioned items of equipment.				
Timeline reference		Portfolio reference		
Pass Questions				
	descriptor fo	or 'Water system surveys, water system requirements and tr	eatment	
programme design'				



Distinction Questions		
Develop open ended questions to help eviden	ice the Distinction descriptor for 'Water system	m surveys, water system requirements and
treatment programme design'		
Fail □	Pass	Distinction
Summary of responses		
Feedback for the apprentice		

**WTE K1** Understand the water treatment requirements of specific water applications and processes e.g. water used for pharmaceutical manufacturing, chemical treatment dosing

WTE K3a Acquire the knowledge required to install specific items of equipment relevant to their job role

**WTE S1** Complete water system surveys and produce system diagrams appropriate to the presentation of system data e.g. layout of the treatment plant within the system location

WTE S3a Install and commission water treatment equipment



## Evaluate the water treatment programme options for an application

Pass Apprentices must achieve ALL the following pass descriptors	Achieved	Distinction Apprentices must achieve ALL the pass descriptors plus ALL a minimum of FOUR distinction descriptors		Achieved
Describe the treatment options available for a specific water treatment application and  Demonstrate how they have assessed the suitability of the treatment options e.g. by explanation of the programme design calculations and conclusions		Demonstrate how they have evaluated the benefits and drawbacks of different equipment options and  Demonstrate an understanding of the commercial cost implications of treatment options e.g., through explanation of the comparison of cost benefits of the options in a quotation		
		treatment option and h	s of selecting an unsuitable ow this could be rectified e.g. odium sensitive chemical blending	
Timeline reference		Portfolio reference		
	Pass Q	uestions		
Develop open ended questions to help evidence the Pass	descriptor fo	or 'Evaluate the water tre	eatment programme options for an a	pplication'
	Disti	nction Questions		
Develop open ended questions to help evidence the Distinapplication'	nction descrip	otor for 'Evaluate the wa	ter treatment programme options fo	r an
Fail	Pass		Distinction	



Summary of responses		
Feedback for the apprentice		

WTE K2 Understand the equipment options available and their relevant benefits WTE S2 Evaluate and design appropriate water treatment equipment installations



#### Water treatment programme operational performance and assessment

Pass Apprentices must achieve ALL the following pass descriptors	Achieved	Distinction Apprentices must achieve ALL the pass descriptors plus ALL a minimum of FOUR distinction descriptors	Achieved
Describe the correct performance criteria for the equipment type, the tests to be completed and the correct equipment to be used when performing this task e.g., recovery rate at specific conductivities for Reverse Osmosis plant		Explain the risks and implications of poor treatment equipment performance. e.g., poor water quality causing deterioration of customer's final product	
Demonstrate the evaluation and implementation process that has been completed and explain the conclusions/ recommendations arrived at. e.g., by explanation of the equipment service report		Demonstrate an understanding of the potential improvements that could be made to the programme and evaluate the benefits of those improvements e.g., mixed bed polishing unit after Reverse Osmosis for ultrapure	
Describe the servicing requirements for a specific item of water treatment equipment e.g., membrane cleaning of a Reverse Osmosis plant		water supply	
Describe the maintenance requirements for a specific item of water treatment equipment e.g., routine calibration of a pH monitoring system			
Timeline reference		Portfolio reference	
	Pass Q	uestions	
Develop open ended questions to help evidence the Pass assessment'	descriptor fo	or 'Water treatment programme operational performance and	l l



	Distinction Questions				
Develop open ended questions to help evidence the Distinction descriptor for 'Water treatment programme operational performance and assessment'					
Fail □	Pass	Distinction			
Summary of responses					
Feedback for the apprentice					

**CS9** Assessment of relevant test parameters and sampling plan for specific water systems

CS10 Performance assessment and evaluation of water system conditions and operations utilising specific monitoring equipment

CS13 Identify, evaluate and resolve practical and technical problems encountered, assess suitability of the chemical and physical water treatment options employed and implement the required improvements to the treatment programme or service delivery

WTE K3b Acquire the knowledge required to service specific items of equipment relevant to their job role

WTE K3c Acquire the knowledge required to maintain specific items of equipment relevant to their job role



Additional follow up questions	Apprentice Response			
	Timeline reference:		Portfolio reference:	
			<u> </u>	
	Timeline reference:		Portfolio reference:	
				-
	Timeline reference:		Portfolio reference:	



Legionella Risk Assessor pathway



#### **Health, Safety and the Environment**

Pass Apprentices must achieve ALL the following pass descriptors	Achieved	Distinction Apprentices must achieve ALL the pass descriptors plus ALL a minimum of FOUR distinction descriptors	Achieved
Comply with company practices, processes and procedures associated with safety		Demonstrate an understanding of where to improve Health and Safety within their workplace, including	
Demonstrate where they have contributed to the development of an operational solution to a health and safety issue		actions taken e.g. where reduced hazards minimised the risk to health or improved the system integrity	
Identify the main Health and Safety and compliance requirements of a Water Treatment Technician e.g., Health & Safety at Work Act, L8, BS 2486, BS 8552 etc		Challenge unsafe practice outside of their immediate control or responsibility and is proactive in resolving those practices e.g. identifies health risks associated with a water system not directly linked to the legionella risk assessment process and brings this to the attention of the client	
Identify the main Health and Safety and compliance requirements relevant to the production of a legionella risk assessment			
Timeline reference	•	Portfolio reference	
	Pass Q	uestions	
Develop open ended questions to help evidence the Pass	descriptor fo	or 'Health, Safety and the Environment	
	Distinction	Questions	
Develop open ended questions to help evidence the Distin	nction descrip	otor for 'Health, Safety and the Environment	
Fail □	Pass	□ Distinction □	
Summary of responses		1	

QAN: 610/3491/5 – ST0453/AP01 V1.0 © 2024 Energy & Utility Skills



#### Feedback for the apprentice

CS4 They should be able to contribute to the development of operational solutions and improvements e.g., safer working practices LRA K1 Know and understand any regulatory requirements and guidance appropriate to the water systems being assessed



#### Workplace attitude

Pass Apprentices must achieve ALL the following pass descriptors	Achieved	Distinction Apprentices must achieve ALL the pass descriptors plus ALL a minimum of FOUR distinction descriptors	Achieved
Describe when they have operated as an effective team member and taken responsibility, e.g., when they have made independent decisions and suggested workplace improvements		Demonstrate a clear development plan, outlining choices and opportunities available beyond the completion of the apprenticeship. e.g., personal review/assessment of their career progression potential with current employer	
Describe the company's policy on ethics, equality and diversity, explaining why this is important, and illustrate this with an example of how they have effectively maintained a good relationship with either a colleague, client, supplier or member of the public		and within the industry as a whole and what is required to achieve those goals	
Demonstrate they have been receptive to feedback, willing to learn new skills and adapted to change			
Demonstrate how they have assessed personal training needs in order to maintain a satisfactory level of competence in their job role e.g., when they have requested external OEM training or specific H&S training e.g., confined spaces			
Timeline reference		Portfolio reference	
	Pass Q	uestions	
Develop open ended questions to help evidence the Pass	descriptor fo	or 'Workplace attitude'	



	Distinction Questions	
Develop open ended questions to help evidence	e the Distinction descriptor for 'Workplace a	ttitude'
Fail □	Pass □	Distinction
Summary of responses		
Feedback for the apprentice		

**CS16** Maintain level of competence commensurate with job role. Identify and recognise personal training needs and undertake suitable training when required. Complete and record CPD necessary to maintain and enhance competence

**CB3** Display a self-disciplined, self-motivated, proactive approach to work, willing to make independent decisions and develop solutions and improvements to work practices

CB5 Be prepared to work effectively and efficiently maintaining good relationships with colleagues, clients, suppliers and the public.

CB6 Be receptive to feedback, willing to learn new skills and adjust to change.

CB7 Demonstrate adherence to corporate policies on ethics, equality and diversity.



#### **Resource Management**

Pass Apprentices must ach descriptors	ieve ALL the following pass	Achieved Distinction Apprentices must achieve ALL the pass descriptors plus ALL a minimum of FOUR distinction descriptors		Achieved	
management of time is	e necessary site communication		Show an understanding of the importance of effective time and resource management and the implications to themselves and their employer. e.g., cost to the employer of aborted site visits, missing materials and call backs		
Timeline reference		·			
Pass Questions					
Develop open ended	questions to help evidence the Pas	s descriptor fo	or 'Resource Managem	ent'	
		Distinction	Questions		
Develop open ended	questions to help evidence the Dist	inction descrip	otor for 'Resource Mana	agement'	
Fail		Pass		Distinction	
Summary of responses					
Feedback for the app	orentice				

**CS5** Gather system data to enable the correct selection of operational resources that may be required e.g., access equipment (ladders, scaffold or cherry picker).



**CS14** Use resources effectively including their own time management, the appropriate competence of staff chosen for the operation involved, the efficient use of staff resources and management of equipment required for specific work tasks.



#### Water system surveys, water system requirements and treatment programme design

Pass Apprentices must achi descriptors	eve ALL the following pass	Achieved	Apprentices must achieve ALL the pass descriptors plus ALL a minimum of FOUR distinction descriptors		Achieved
-	ements of a water system and their nks, calorifiers, thermostatic mixer system		Explain the risks and implications of failure to follow the correct design principles and the likely problems that will occur. e.g., implications of health scare to customers business		
	epare water system diagrams. e.g., roduced by computer aided design		Describe the monitoring programme that can be employed to ensure the continued suitability of the risk assessment. e.g., the effectiveness of remedial engineering actions taken		
Timeline reference	ference		Portfolio reference		
Pass Questions					
Develop open ended o	questions to help evidence the Pas	s descriptor fo	or 'Evaluate the water tre	eatment programme options for an a	pplication'
Distinction Questions					
Develop open ended of treatment programme	·	inction descrip	otor for 'Water system s	urveys, water system requirements	and
Fail		Pass		Distinction	
Summary of respons	es				



Feedback for the apprentice			

**LRA K4** Understand the principles of design for water systems and water treatment equipment e.g. water tanks, calorifiers, softeners etc. **LRA S2** Prepare water system diagrams and drawings



#### Evaluate the water treatment programme options for an application

Pass Apprentices must achieve ALL the following pass descriptors	Achieved	Distinction Apprentices must achieve ALL the pass descriptors plus ALL a minimum of FOUR distinction descriptors		Achieved
Demonstrate the understanding of the application of a water treatment programme e.g., chlorine dioxide dosing to a cold water supply system		Explain the implications of selecting an unsuitable treatment option and how this could be rectified .e.g., continuous dosing of a silver stabilised peroxide to a potable water system		
Demonstrate the identification of remedial, improvement and management actions. e.g., by explanation of the recommendations given in a risk assessment		Demonstrate an understanding of the cost implications of recommended remedial actions e.g., comparative cost of tank refurbishment versus replacement		
Timeline reference		Portfolio reference		
Pass Questions				
Develop open ended questions to help evidence the Pass descriptor for 'Evaluate the water treatment programme options for an application				pplication'
Distinction Questions				
Develop open ended questions to help evidence the Disti application'	nction descrip	otor for 'Evaluate the wa	ater treatment programme options fo	r an
Fail  Pass  Distinction				
Summary of responses				



Feedback for th	e apprentice
-----------------	--------------

LRA K3 Understand the application of water treatment programmes for specific water systems

LRA K5 Acquire the knowledge required to recommend remedial actions, optional system improvements and management requirements

LRA S4 Identify remedial, improvement and management actions required to minimise any risk presented



#### Water treatment programme operational performance and assessment

Pass Apprentices must achieve descriptors	ALL the following pass	Achieved	Distinction Apprentices must achieve ALL the pass descriptors plus ALL a minimum of FOUR distinction descriptors		Achieved
type, the tests that may be	ormance criteria for the system or e completed to assess this a or e used when performing the g of a hot water system	and L	Explain the risks and implications of poor treatment programme performance. e.g., the commercial implications of health scare to the customer's business		
e.g., risk values weighted	nent principles that they use by local population of site e assessment report findings		Demonstrate an understanding of the potential improvements that could be made to the programme and evaluate the benefits of those improvements e.g., continuous biocide dosing to hot and cold water systems		
Demonstrate the evaluation that has been completed a conclusions/recommendar explanation of the risk ass	tions arrived at. e.g., by	ess	where legionella are p	revalent	
Timeline reference		·	Portfolio reference		
		Pass Q	uestions		
Develop open ended ques assessment'	stions to help evidence the I	Pass descriptor fo	or 'Water treatment prog	ramme operational performance and	d
		Distinction	Questions		
Develop open ended ques assessment'	stions to help evidence the I	Distinction descrip	otor for 'Water treatment	t programme operational performand	ce and
Fail _	1	Pass		Distinction	

QAN: 610/3491/5 – ST0453/AP01 V1.0 © 2024 Energy & Utility Skills



Summary of responses	
Feedback for the apprentice	
reedback for the apprentice	

CS9 Assessment of relevant test parameters and sampling plan for specific water systems

CS10 Performance assessment and evaluation of water system conditions and operations utilising specific monitoring equipment CS13 Identify, evaluate and resolve practical and technical problems encountered, assess suitability of the chemical and physical water treatment options employed and implement the required improvements to the treatment programme or service delivery LRA K2 Understand the principles of risk assessment and the identification of hazards in water systems

LRA S3 Assess the comparative risk of Legionellosis presented by specific water systems



Additional follow up questions	Apprentice Resp	oonse		
	Timeline reference:		Portfolio reference:	
			,	
	Timeline reference:		Portfolio reference:	
	Timeline reference:		Portfolio reference:	



Water Treatment Operations Supervisor pathway



#### **Health, Safety and the Environment**

Pass Apprentices must achieve ALL the following pass descriptors	Achieved	Distinction Apprentices must achieve ALL the pass descriptors plus ALL a minimum of FOUR distinction descriptors		Achieved
Comply with company practices, processes and procedures associated with safety		Demonstrate an understanding of where to improve Health and Safety within their workplace, including		
Demonstrate where they have contributed to the development of an operational solution to a health safety issue	n and	actions taken e.g. where reduced hazards minimised the risk to health or improved the system integrity		
Identify the main Health and Safety and compliant requirements of a Water Treatment Technician e.g. Health & Safety at Work Act, L8, BS 2486, BS 855	g.,	Challenge unsafe practice outside of their immediate control or responsibility and is proactive in resolving those practices e.g., produces a risk based chemical		
Apply a safety first approach for themselves and colleagues keeping themselves and others safe.		handling and transport procedure for delivery of chemicals to site		
Undertake and document work place risk assessmand hazard reviews in accordance with company procedures.	nents			
Timeline reference		Portfolio reference		
	Pass Qu	uestions		
Develop open ended questions to help evidence the Pass descriptor for 'Health, Safety and the Environment'				
Distinction Questions				
Develop open ended questions to help evidence the	he Distinction descrip	otor for 'Health, Safety a	nd the Environment'	
Fail	Pass		Distinction	

© 2024 Energy & Utility Skills



Summary of responses	
Feedback for the apprentice	

**CS4** They should be able to contribute to the development of operational solutions and improvements e.g., safer working practices **WTS K4** Understand the risks involved, the relevant Health and Safety regulations associated with the project and specific requirements of the project site

WTS S6 Produce a method statement and control scheme to manage the health, safety and environment during the various phases of a project



#### Workplace attitude

Pass Apprentices must achieve ALL the following pass descriptors	Achieved	Distinction Apprentices must achieve ALL the pass descriptors plus ALL a minimum of FOUR distinction descriptors	Achieved				
Describe when they have operated as an effective team member and taken responsibility, e.g., when they have made independent decisions and suggested workplace improvements		Demonstrate a clear development plan, outlining choices and opportunities available beyond the completion of the apprenticeship. e.g., personal review/assessment of their career progression potential with current employer					
Describe the company's policy on ethics, equality and diversity, explaining why this is important, and illustrate this with an example of how they have effectively maintained a good relationship with either a colleague, client, supplier or member of the public		and within the industry as a whole and what is required to achieve those goals					
Demonstrate they have been receptive to feedback, willing to learn new skills and adapted to change							
Demonstrate how they have assessed personal training needs in order to maintain a satisfactory level of competence in their job role e.g., when they have requested external OEM training or specific H&S training e.g., confined spaces							
Timeline reference		Portfolio reference					
Pass Questions							
Develop open ended questions to help evidence the Pass descriptor for 'Workplace attitude'							



	Distinction Questions						
Develop open ended questions to help evidence the Distinction descriptor for 'Workplace attitude'							
Fail 🗆	Pass	Distinction					
Summary of responses							
Feedback for the apprentice							

**CS16** Maintain level of competence commensurate with job role. Identify and recognise personal training needs and undertake suitable training when required. Complete and record CPD necessary to maintain and enhance competence

**CB3** Display a self-disciplined, self-motivated, proactive approach to work, willing to make independent decisions and develop solutions and improvements to work practices

CB5 Be prepared to work effectively and efficiently maintaining good relationships with colleagues, clients, suppliers and the public.

CB6 Be receptive to feedback, willing to learn new skills and adjust to change.

CB7 Demonstrate adherence to corporate policies on ethics, equality and diversity.



#### **Resource Management**

Pass Apprentices must achi descriptors	ieve ALL the following pass	Achieved	Distinction Apprentices must ach ALL a minimum of FO	Achieved	
management of time is	e necessary site communication		Show an understanding of the importance of effective time and resource management and the implications to themselves and their employer. e.g., cost to the employer of aborted site visits, missing materials and call backs		
Timeline reference			Portfolio reference		
		Pass Qu	uestions		
Develop open ended of	questions to help evidence the Pass	descriptor fo	or 'Resource Manageme	ent'	
		Distinction	Questions		
Develop open ended o	questions to help evidence the Distir	nction descrip	otor for 'Resource Mana	agement'	
Fail		Pass		Distinction	
Summary of respons	ses			1	
Feedback for the app	prentice				

**CS5** Gather system data to enable the correct selection of operational resources that may be required e.g., access equipment (ladders, scaffold or cherry picker).

**CS14** Use resources effectively including their own time management, the appropriate competence of staff chosen for the operation involved, the efficient use of staff resources and management of equipment required for specific work tasks.



#### Water system surveys, water system requirements and treatment programme design

Pass Apprentices must achi descriptors	ieve ALL the following pa	ISS	Achieved	Distinction Apprentices must achie ALL a minimum of FOI	Achieved	
system survey to enak	on to be obtained during ble a water system cleani ned e.g., system access ly	ing		Explain the implications of selecting an unsuitable treatment option and how this could be rectified e.g., non-dynamic flushing of a multiple floor heating system		
understanding of the v	y have correctly applied a vater treatment requirem e.g., from the system co ts, analytical reports	ents for a		Explain the benefits for the customer of completing the cleaning procedure e.g., improvement in heat transfer processes derived from a cleaning procedure		
Timeline reference				Portfolio reference		
			Pass Qı	uestions		
Develop open ended questions to help evidence the Pass descriptor for 'Water system surveys, water system requirements and treatment programme design'						
Distinction Questions						
Develop open ended questions to help evidence the Distinction descriptor for 'Water system surveys, water system requirements and treatment programme design'					and	
Fail			Pass		Distinction	



Summary of responses		
Feedback for the apprentice		
reedback for the appletitice		

WTS K1 Understand the water treatment requirements of specific water systems e.g. drinking water systems, process water systems etc WTS S2 Understand and apply chemical cleaning and disinfection programmes for specific water systems



## Evaluate the water treatment programme options for an application

Pass Apprentices must achieve ALL the following pass descriptors	Achieved	Distinction  Apprentices must achieve ALL the pass descriptors plus  ALL a minimum of FOUR distinction descriptors			
Describe the treatment options available for a specific water treatment cleaning application e.g., removal of suspended solids from a closed system		Explain the risks and implications of failure to follow the correct cleaning programme and the likely problems that will occur. e.g., incorrect cleaning programme closing down production process and consequent losses to both the customer and the employer			
Describe the treatment options available for a specific water system disinfection application e.g., sodium hypochlorite versus hydrogen peroxide for mains disinfection					
Timeline reference		Portfolio reference			
	Pass Q	uestions			
Develop open ended questions to help evidence the Pas	ss descriptor fo	or 'Evaluate the water tre	atment programme options for an a	pplication'	
	Distinction	Questions			
Develop open ended questions to help evidence the Disapplication'	tinction descrip	otor for 'Evaluate the wa	ter treatment programme options fo	r an	
Fail □	Pass		Distinction		
Summary of responses					



Feedback for the apprentice			

WTS K2a Understand chemical cleaning programme options for specific water systems and processes WTS K2b Understand disinfection programme options for specific water systems and processes



#### Water treatment programme operational performance and assessment

Pass Apprentices must achieve ALL the following pass descriptors	Achieved	Distinction Apprentices must achieve ALL the pass descriptors plus ALL a minimum of FOUR distinction descriptors		Achieved		
Describe the correct performance criteria for the operation type, the tests to be completed and the correct equipment to be used when performing this task e.g., iron levels during a dynamic flushing operation		Explain the risks and implications of poor cleaning operation performance. e.g., incorrect cleaning programme closing down production process and consequent losses				
Describe how they have installed and commissioned operational equipment.		Demonstrate an understanding of the potential improvements that could be made to the water treatment programme on a cleaned system e.g. side stream filtration to remove suspended solids				
Demonstrate the evaluation and implementation process that has been completed and explain the conclusions arrived at e.g., by explanation of the job completion report						
Timeline reference		Portfolio reference				
	Pass Q	uestions				
Develop open ended questions to help evidence the Pasassessment'	s descriptor fo	or 'Water treatment prog	ramme operational performance and	d		
Distinction Questions						
Develop open ended questions to help evidence the Distinction descriptor for 'Water treatment programme operational performance and assessment'						
Fail	Pass		Distinction			

© 2024 Energy & Utility Skills



Summary of responses		
Feedback for the apprentice		

CS9 Assessment of relevant test parameters and sampling plan for specific water systems

CS10 Performance assessment and evaluation of water system conditions and operations utilising specific monitoring equipment CS13 Identify, evaluate and resolve practical and technical problems encountered, assess suitability of the chemical and physical water treatment options employed and implement the required improvements to the treatment programme or service delivery WTS K3 Acquire the knowledge required to assess the performance of water treatment cleaning/disinfection operation WTS S3a Install and commission temporary operations equipment required to complete the project e.g. flushing pump stations, side stream filtration, cooling tower packing

WTS S4 Assess the performance and progress of a water treatment cleaning/disinfection operation by sample analysis and make adjustments to the programme as required



# All pathways

Additional follow up questions	Apprentice Response			
	Timeline reference:		Portfolio reference:	
				1
	Timeline reference:		Portfolio reference:	
				1
	Timeline reference:		Portfolio reference:	



## © Energy & Utility Skills

All rights reserved. No part of this publication may be reproduced, stored in a retrievable system, or transmitted in any form or by any means whatsoever without prior written permission from the copyright holder. www.euskills.co.uk